

## New Orleans Public Facility Management, Inc.



REGULAR MEETING OF THE BOARD OF DIRECTORS/COMMISSIONERS WEDNESDAY, NOVEMBER 20, 2019, 2:00 P.M.

Vew Orleans MORIA

Convention Center





# NOPFMI Agenda



# November 20, 2019 Agenda



The Board of Directors will convene and hold its regular meeting in The Authority Boardroom located on the Mezzanine level of the Convention Center and accessible at the Hall B entrance beginning at 2:00 PM. After the meeting is convened, the Board of Directors will consider the following items:

#### I. Call to Order

II. Public Comment

The Louisiana Open Meetings Law provides the public with the opportunity to address this board prior to it taking any action on an agenda item at the meeting. Members of the public can only speak to items that are on the agenda. A member of the public will need to specifically identify the agenda item on which he or she intends to speak and will be allowed 2 minutes to make comments. This is not a question and answer session where a member of the public can ask questions and demand answers of this Board of Commissioners.

- III. Approval of NOPFMI Board Meeting Minutes of October 23, 2019
- IV. Committee Reports (non-consent):A. Finance & Audit Committee1. Contracts Executed Resolution 2019.4
- V. Sales & Marketing Report
- VI. Proposed 2020 Board Schedule
- VII. Other Business
- VIII. Next Regularly Scheduled Meeting: Wednesday, December 18, 2019
- IX. Motion to Adjourn





# NOPFMI Meeting Minutes



# Board Meeting Minutes October 23, 2019 – Pg. 1 of 2



#### MEETING MINUTES OF THE BOARD OF DIRECTORS NEW ORLEANS PUBLIC FACILITY MANAGEMENT, INC.

A Meeting of New Orleans Public Facility Management, Inc. was held on Wednesday, October 23, 2019 in the Board Room at the Ernest N. Morial Convention Center – New Orleans, 900 Convention Center Boulevard, New Orleans, Louisiana.

Chairman Rodrigue called the meeting to order at 2:06 p.m. and asked for a roll call. The results were as follows:

Dottie Belletto	Present
Ryan F. Berni	Absent
Stephen Caputo	Present
Alfred L. Groos	Present
Ronald Guidry	Present
Robert Hammond	Present
Eddie Jacobs	Absent
Freddie King, III	Absent
Steve Pettus	Present
Bonita Robertson	Absent
Melvin J. Rodrigue	Present
Michael Smith	Absent
Camille Whitworth	Present

The total number present at roll call was eight (8).

Chairman Rodrigue asked the audience for public comment of agenda items. There were no public comments.

Chairman Rodrigue requested a motion to approve the NOPFMI Board Meeting Minutes of September 25, 2019. Secretary Belletto moved approval, seconded by Director Guidry. Motion approved.



# Board Meeting Minutes October 23, 2019– Pg. 2 of 2



Treasurer Pettus moved approval on consent agenda items: (1) Milspec Industries for Cords and Quads, (2) Associated Office Systems of Louisiana, Inc. for Office Furniture, and (3) Automatic Data Processing, Inc. dba ADP, Inc. for HR Website Application Services. Motion seconded by Secretary Belletto. **Motion approved.** 

Mr. Tim Hemphill, Vice President of Sales & Marketing, gave the Sales, Marketing, and Communications report.

With no other business to come before the Board, Chairman Rodrigue asked for a motion to adjourn. Treasurer Pettus moved adjournment, seconded by Director Whitworth. Motion approved and the meeting adjourned at 2:15 p.m.

#### ATTEST: \_\_\_\_

DOTTIE BELLETTO, SECRETARY





# Finance & Audit Committee



# Contracts Executed: Resolution 2019.4



#### **Executed Contract – Resolution 2019.4**

Contractor:	Contract Description:	Contract Cost:
International Association of Exhibitions and Events 12700 Park Central Drive, Ste. 308 Dallas, TX 75251	2020 IAEE Partnership Agreement	\$34,825.00





# Sales & Marketing Reports





# Booking & Occupancy Report

# SALES AND MARKETING DEPARTMENT

and the state of the

**Definite Bookings — October 2019** 

New Orleans
ERNEST N. MORIAL
<b>CONVENTION CENTER</b>

				Occupied	
Account	Event	Attendees	Room Nights	Space Days	
National Collegiate Athletic Association	Tourney Town	20,000	2,000	18	Events t
Tulane University School of Medcine	Tulane School of Medicine Diploma Ceremony	3,000	0	2	firm las
Louisiana Department of Education	Teacher Leader Summit	6,500	3,600	15	projected
The Advocate	NOLA Best Work Places	500	0	2	\$151.6
Global Industrial	Global Industrial 2020 National Trade Show	1,250	1,800	6	
Association of Energy Engineers	AEE World Energy Conference & Expo	1,000	3,640	10	econom
American Society of Mechanical Engineers	ASME International Mechanical Engineering Congress and	3,000	3,010	13	the Ne
American Diabetes Association	ADA 86th Scientific Sessions	15,000	50,842	80	met
Golf Course Superintendents Association of	Golf Industry Show	15,000	18,090	76	
America					
LeadingAge	Leading Age Annual Meeting and Expo	8,500	18,644	50	
American Diabetes Association	ADA Annual Scientific Sessions	15,000	51,240	80	
	Events - 11	88,750	152,866	352	
	National Collegiate Athletic Association Tulane University School of Medcine Louisiana Department of Education The Advocate Global Industrial Association of Energy Engineers American Society of Mechanical Engineers American Diabetes Association Golf Course Superintendents Association of America LeadingAge	National Collegiate Athletic AssociationTourney TownTulane University School of MedcineTulane School of Medicine Diploma CeremonyLouisiana Department of EducationTeacher Leader SummitThe AdvocateNOLA Best Work PlacesGlobal IndustrialGlobal Industrial 2020 National Trade ShowAssociation of Energy EngineersAEE World Energy Conference & ExpoAmerican Society of Mechanical EngineersASME International Mechanical Engineering Congress andGolf Course Superintendents Association of AmericaGolf Industry ShowLeading AgeLeading Age Annual Meeting and ExpoAmerican Diabetes AssociationADA Annual Scientific Sessions	National Collegiate Athletic AssociationTourney Town20,000Tulane University School of MedcineTulane School of Medicine Diploma Ceremony3,000Louisiana Department of EducationTeacher Leader Summit6,500The AdvocateNOLA Best Work Places500Global IndustrialGlobal Industrial 2020 National Trade Show1,250Association of Energy EngineersAEE World Energy Conference & Expo1,000American Society of Mechanical EngineersASME International Mechanical Engineering Congress and ADA 86th Scientific Sessions3,000Golf Course Superintendents Association of AmericaGolf Industry Show15,000Leading AgeLeading Age Annual Meeting and Expo8,500American Diabetes AssociationADA Annual Scientific Sessions15,000	National Collegiate Athletic AssociationTourney Town20,0002,000Tulane University School of MedcineTulane School of Medicine Diploma Ceremony3,0000Louisiana Department of EducationTeacher Leader Summit6,5003,600The AdvocateNOLA Best Work Places5000Global IndustrialGlobal Industrial 2020 National Trade Show1,2501,800Association of Energy EngineersAEE World Energy Conference & Expo1,0003,640American Society of Mechanical EngineersASME International Mechanical Engineering Congress and ADA 86th Scientific Sessions15,00050,842Golf Course Superintendents Association of AmericaGolf Industry Show15,00018,090Leading AgeLeading Age Annual Meeting and Expo8,50018,644American Diabetes AssociationADA Annual Scientific Sessions15,00051,240	AccountEventAttendeesRoom NightsSpace DaysNational Collegiate Athletic AssociationTourney Town20,0002,00018Tulane University School of MedcineTulane School of Medicine Diploma Ceremony3,00002Louisiana Department of EducationTeacher Leader Summit6,5003,60015The AdvocateNOLA Best Work Places50002Global IndustrialGlobal Industrial 2020 National Trade Show1,2501,8006Association of Energy EngineersAEE World Energy Conference & Expo1,0003,64010American Diabetes AssociationADA 86th Scientific Sessions15,00050,84280Golf Course Superintendents Association of AmericaGolf Industry Show15,00018,09076Leading AgeLeading Age Annual Meeting and Expo8,50018,64450American Diabetes AssociationADA Annual Scientific Sessions15,00051,24080

that became st month are ed to generate .6 million in mic impact to lew Orleans etro area.

Occupied

Notes:

Occupied Space Days ("OSD") represent the total number of days a hall and/or ballroom is in active event-related use. Projected economic impact reflects expenditures by visitors on hotel rooms, meals, bars, shopping, transportation, gambling, and entertainment predicated upon a 2016 Economic Impact Analysis performed by the University of New Orleans ("UNO").

**Events Booked as Tentative — October 2019** 

					Occupied
Dates	Account	Event	Attendees	Room Nights	Space Days
02/15/20-02/16/20	World System Builder	WSB Trainer Academy	3,000	45	3
03/23/20-03/26/20	City of New Orleans, Office of Homeland	CNO-Annual Hurricane Season Training	80	60	0
	Security & Emergency Preparedness				
06/20/20-06/21/20	New Orleans Ernest N. Morial Convention Center	NULG-National Urban League of Louisisana Gala	50	0	2
06/26/20-06/27/20	New Orleans Ernest N. Morial Convention Center	NULG- National Urban League of Louisiana Gala	50	0	2
09/02/20-09/07/20	BeauCoup Holdings, LLC	BUKU-Public Concert	20,000	1,000	25
09/16/20-09/17/20	Tulane University	Tulane Bussiness Forum	800	0	2
09/25/20-09/26/20	George P. Johnson Experience Marketing	GPJ-Confidential Client	8,000	3,450	21
02/08/21-02/10/21	Vacuum & Sewing Dealers Association	Vacuum Dealers Trade Association	500	1,430	5
04/06/21-04/08/21	Sanofi US Services, Inc.	Sanofi Genzyme MSOI National POA	1,512	4,989	20
05/18/21-05/21/21	National Safety Council	NSC-2021 National Safety Council Southern Conference &	1,100	438	8
03/05/22-03/09/22	American Moving & Storage Association	Education Conference & Expo	700	1,554	5
03/21/22-03/25/22	National Network of Public Health Institute	National Network of Public Health Institutes	2,200	3,250	5
11/09/22-11/12/22	American Evaluation Association	AEA Annual Conference	3,200	4,325	14
05/09/23-05/10/23	Argentum	ARGENTUM-Senior Living Executive Conference	3,500	3,537	20
06/04/23-06/07/23	International Society for Advancement of Cytometry	ISAC-CYTO 38th Congress of the ISAC	1,900	3,715	12
06/06/23-06/07/23	International Liquid Terminals Association	HPN-ILTA Annual Meeting	2,200	2,020	28
03/17/24-03/19/24	American Dental Education Association	ADEA-Annual Session & Exhibition	1,500	4,709	6
06/23/26-06/26/26	American Association of Nurse Practitioners	AANP-2026 National Conference	7,500	20,755	63
06/15/27-06/18/27	American Association of Nurse Practitioners	AANP-National Conference	7,500	20,755	63
05/17/30-05/19/30	Heart Rhythm Society	HRS Annual Scientific Sessions	11,500	27,620	48
06/18/30-06/21/30	American Association of Nurse Practitioners	AANP-National Conference	7,500	20,755	63
12/16/30-12/20/30	American Geophysical Union	AGU Fall Meeting	23,000	43,816	110
12/05/33-12/09/33	American Geophysical Union	AGU Fall Meeting	23,000	43,816	110
05/19/34-05/21/34	Heart Rhythm Society	HRS Annual Scientific Sessions	11,500	27,620	48
05/20/34-05/22/34	American Urological Association	AUA Annual Meeting	16,279	48,740	127
10/20/35-10/23/35	International Association of Chiefs of Police	International Association of Chiefs of Police	16,000	34,893	68
Totals:		Events - 26	174,071	323,292	878

Tentative events posted last month are projected to generate \$277.2 million in economic impact to the New Orleans metro area.

Chew Orleans

**CONVENTION CENTER** 

Notes:

Occupied Space Days ("OSD") represent the total number of days a hall and/or ballroom is in active event-related use.

Projected economic impact reflects expenditures by visitors on hotel rooms, meals, bars, shopping, transportation, gambling, and entertainment predicated upon a 2016 Economic Impact Analysis performed by UNO.

**Events Lost or Cancelled— October 2019** 

Dates	Event	Reason	Attendees	Room Nights
11/15/19-11/18/19	dreamleague-Possible Esports Event	OTH-Release Pencil Hold/ENMCC Hold	500	
12/13/19-12/15/19	Al-Auditions	OTH-Release Pencil Hold/ENMCC Hold	4,000	12.52
01/29/20-02/01/20	PwC Advisory Leadership Conference	NOLA-Geographic Preference	2,500	5,000
04/19/20-04/24/20	Node.js Foundation 2020	BD-Board Management Decision	1,000	490
07/17/20-08/01/20	WBA World Leader Meeting	BD-Board Management Decision	1,800	4,080
07/19/20-07/23/20	BPL-Big Bang	BD-Board Management Decision	550	1,940
09/07/20-09/13/20	New U Life, Inc. National Convention	FR-Rental Rates too High	2,000	1,760
09/16/20-09/20/20	Farm & Table	OTH-Release Pencil Hold/ENMCC Hold	1,200	250
09/18/20-09/24/20	AHMCI-National Dealer Meeting	ERR-Issued in Error	2,000	5,001
09/19/20-09/25/20	Honda National Dealer Meeting	BD-Board Management Decision	2,000	5,001
09/20/20-09/26/20	Auto Glass Week	NOLA-Geographic Preference	1,500	2,545
09/21/20-11/20/20	NetChex Online	OTH-Release Pencil Hold/ENMCC Hold	400	100
10/08/20-10/09/20	Tulane Bussiness Forum	CR-Changed Dates	800	
11/09/20-11/15/20	INVISION- FAN FEST FINAL FANTASY 2020	NOLA-Geographic Preference	10,000	
11/14/20-11/18/20	2020 MLB Hard Good Retail Summit	FR-Rental Rates too High	275	832
02/27/21-03/06/21	Abbey Carpet Floors To Go	FR-Rental Rates too High	1,000	2,630
04/07/21-04/18/21	Dscoop Annual Conference	NOLA-Geographic Preference	2,600	
04/10/21-04/17/21	GI-Old Navy Leadership Conference 2021	FR-No / Insufficient Space Available	1,500	975
04/20/21-05/02/21	Annual Seminar-US	NOLA-Geographic Preference	8,000	4,790
05/14/21-05/21/21	Novartis Annual National Meeting	BD-Board Management Decision	4,050	18,825
09/26/21-10/21/21	RBI- Buger King, Popeye's, RBI	CR-Researching Alternate Year	1,500	15,600
10/10/21-10/17/21	LifeVantage Corporation	OTH-Release Pencil Hold/ENMCC Hold	6,000	
01/14/22-01/20/22	LOBLAW National Kick-Off	NOLA-Geographic Preference	1,800	3,213
11/08/22-11/12/22	ARN Annual Conference	BD-Reorganization	800	1,855

**Events Lost or Cancelled— October 2019 (continued)** 

Dates	Event	Reason	Attendees	Room Nights
03/08/23-03/10/23	Gulf Coast Food & Fuel Expo	FR-Mtg Too Small for a Convention Center	800	775
07/20/23-07/26/23	Polaris CON	BD-Board Management Decision	3,000	7,110
11/12/23-11/19/23	Association for Molecular Pathology Annual Meeting & Expo	CR-Researching Alternate Year	2,500	10,400
04/23/24-05/13/24	CH-Confidential	BD-Board Management Decision	1,343	17,976
07/09/24-07/16/24	Annual North American Convention	CR-Changed Dates	6,000	14,079
09/22/24-09/28/24	International General Conference	NOLA-Crime	10,000	7,277
06/07/26-06/13/26	ASMBS Annual Meeting	CR-Researching Alternate Year	2,500	4,320
03/06/27-03/15/27	Annual SECO Congress	CR-Selected NO for Alternate Date/Space	6,300	10,017
06/05/28-06/14/28	ADA 88th Scientific Sessions	CR-Researching Alternate Year	15,000	50,842
01/26/30-02/01/30	Future of Education Technology Conference	BD-Board Management Decision	18,000	14,640
01/26/33-02/08/33	The NAFEM Show	FR-Booked Competing Business/Event	15,000	16,157
Totals:				

#### 2019-2023



#### **Firm Events**

As of 10/31/19	31/19 Total Event Statistics			Estimated Visitor Spend		<b>OSD-Based Occupancy</b>		<b>OSFD-Based Occupancy</b>		
Year	Events	Rental Revenue	Total Attendees	Room Nights	Lodging Spend	Non-Lodging Spend	Halls	<b>Ballrooms</b>	Halls	Ballrooms
2019	121	\$7,444,231	894,598	636,436	\$334,932,967	\$532,302,943	53.6%	43.7%	54.2%	43.7%
2020	104	\$8,897,799	834,705	664,421	\$336,117,114	\$534,184,887	47.2%	25.9%	46.8%	26.4%
2021	47	\$6,770,805	508,375	549,699	\$238,205,858	\$378,576,287	35.1%	21.6%	35.3%	17.7%
2022	43	\$6,706,492	522,188	716,798	\$263,743,950	\$419,163,518	39.0%	30.6%	39.8%	31.0%
2023	35	\$4,861,959	454,113	504,219	\$225,951,735	\$359,101,030	30.7%	21.3%	31.0%	20.8%

#### **Tentative Events**

As of 10/31/19 Total Event Statistics			Estimated	Estimated Visitor Spend		OSD-Based Occupancy		OSFD-Based Occupancy		
Year	Events	Rental Revenue	Total Attendees	Room Nights	Lodging Spend	Non-Lodging Spend	Halls	Ballrooms	Halls	Ballrooms
2019	1	NA	500	0	\$0	\$0	0.0%	0.2%	0.0%	0.3%
2020	20	NA	73,062	16,193	\$11,231,346	\$17,849,777	3.3%	5.2%	3.0%	5.5%
2021	53	NA	321,743	130,802	\$69,381,102	\$110,266,138	17.4%	13.3%	16.4%	14.5%
2022	43	NA	321,150	104,101	\$78,640,132	\$124,981,347	18.0%	9.0%	16.9%	8.8%
2023	39	NA	235,625	87,729	\$44,875,888	\$71,320,441	15.2%	7.6%	14.3%	9.2%

#### **All Events**

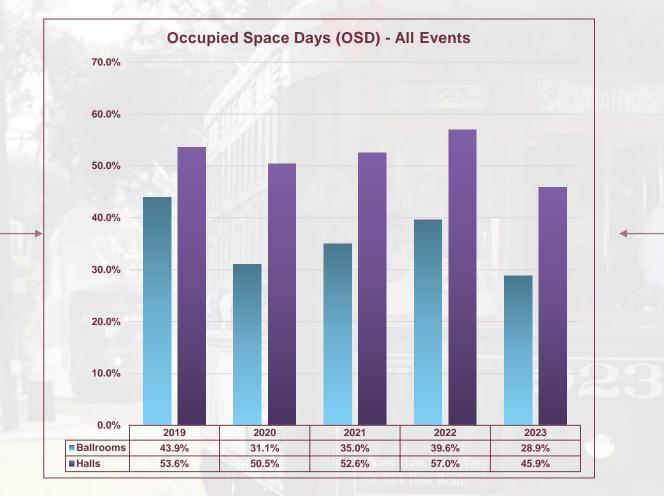
As of 10/31/19 Total Event Statistics			Estimated Visitor Spend		OSD-Based Occupancy		OSFD-Based Occupancy			
Year	<u>Events</u>	Rental Revenue	Total Attendees	Room Nights	Lodging Spend	Non-Lodging Spend	Halls	Ballrooms	Halls	Ballrooms
2019	122	NA	895,098	636,436	\$334,932,967	\$532,302,943	53.6%	43.9%	54.2%	44.0%
2020	124	NA	907,767	680,614	\$347,348,461	\$552,034,664	50.5%	31.1%	49.7%	31.9%
2021	100	NA	830,118	680,501	\$307,586,960	\$488,842,425	52.6%	35.0%	51.7%	32.3%
2022	86	NA	843,338	820,899	\$342,384,081	\$544,144,865	57.0%	39.6%	56.6%	39.8%
2023	74	NA	689,738	591,948	\$270,827,623	\$430,421,472	45.9%	28.9%	45.3%	30.0%

Notes: "OSD" = "Occupied Space Days"; "OSFD" = "Occupied Square Footage Days"

"Lodging Spend" reflects money spent by visitors on hotel rooms and is predicated upon a 2016 Economic Impact Analysis performed by UNO. "Non-Lodging Spend" reflects money spent on meals, bars, shopping, transportation, gambling, and entertainment and is predicated upon a 2016 Economic Impact Analysis performed by UNO.

#### 2019-2023 Occupancy





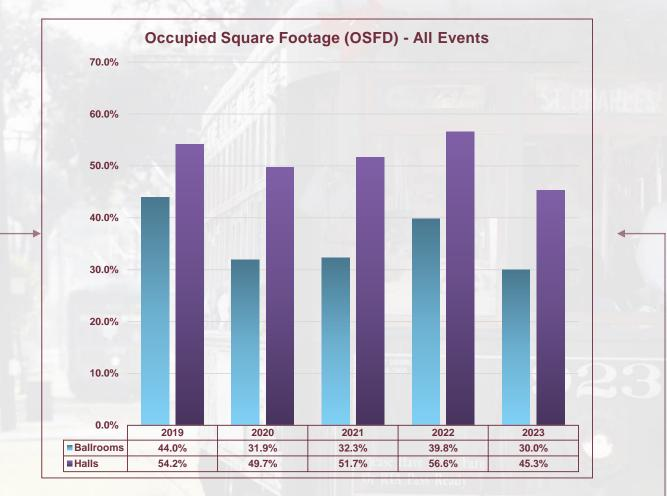
#### **Firm Events**

As of 10/31/19	OSD-Based Occupanc				
<u>Year</u>	Halls	Ballrooms			
2019	53.6%	43.7%			
2020	47.2%	25.9%			
2021	35.1%	21.6%			
2022	39.0%	30.6%			
2023	30.7%	21.3%			

As of 10/31/19	OSD-Based Occupancy						
Year	<u>Halls</u>	Ballrooms					
2019	0.0%	0.2%					
2020	3.3%	5.2%					
2021	17.4%	13.3%					
2022	18.0%	9.0%					
2023	15.2%	7.6%					

#### 2019-2023 Occupancy





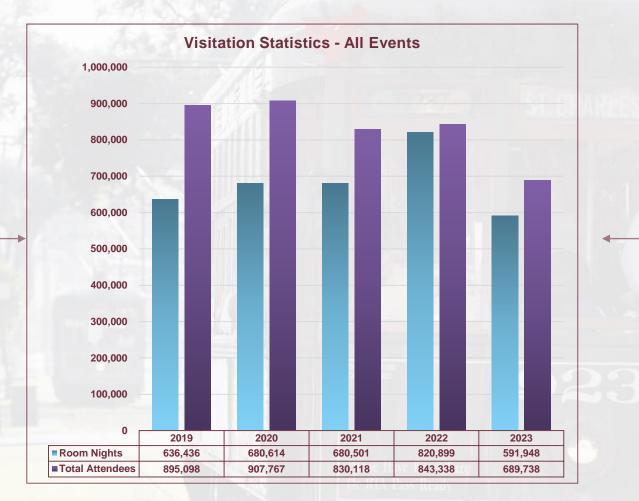
#### **Firm Events**

As of 10/31/19	OSFD-Based Occupancy	
Year	Halls	Ballrooms
2019	54.2%	43.7%
2020	46.8%	26.4%
2021	35.3%	17.7%
2022	39.8%	31.0%
2023	31.0%	20.8%

As of 10/31/19	<b>OSFD-Based Occupancy</b>		
Year	Halls	<u>Ballrooms</u>	
2019	0.0%	0.3%	
2020	3.0%	5.5%	
2021	16.4%	14.5%	
2022	16.9%	8.8%	
2023	14.3%	9.2%	

#### 2019-2023 Visitation





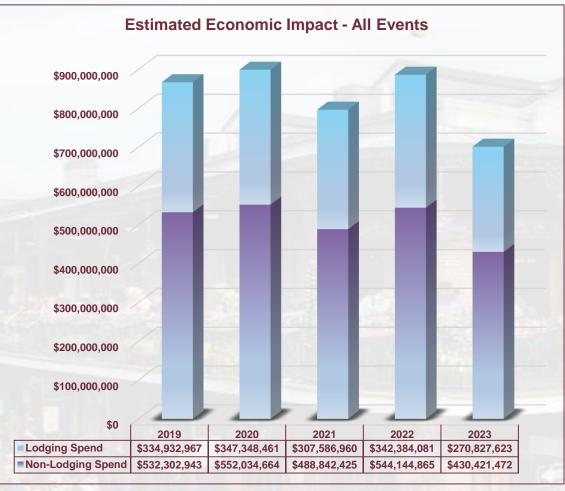
#### **Firm Events**

As of 10/31/19	Total Event Statistics					
Year	Events	Rental Revenue	Total Attendees	Room Nights		
2019	121	\$7,444,231	894,598	636,436		
2020	104	\$8,897,799	834,705	664,421		
2021	47	\$6,770,805	508,375	549,699		
2022	43	\$6,706,492	522,188	716,798		
2023	35	\$4,861,959	454,113	504,219		

As of 10/31/19	_	Total Event Statistics			
Year	Events	Rental Revenue	Total Attendees	Room Nights	
2019	1	NA	500	0	
2020	20	NA	73,062	16,193	
2021	53	NA	321,743	130,802	
2022	43	NA	321,150	104,101	
2023	39	NA	235,625	87,729	

#### 2019-2023 Economic Impact





Events anticipated over the next 5 years are projected to generate nearly . \$4.2 billion in economic activity for the New Orleans metro area

#### **Firm Events**

#### As As of 10/31/19 **Estimated Visitor Spend** Notes: Year Lodging Spend Non-Lodging Spend "Lodging Spend" reflects money spent by visitors on hotel rooms and is 2019 \$532,302,943 \$334,932,967 predicated upon a 2016 Economic Impact Analysis performed by UNO. 2020 \$336,117,114 \$534,184,887 \$238,205,858 \$378,576,287 2021 "Non-Lodging Spend" reflects money spent on meals, bars, shopping, 2022 \$263,743,950 \$419,163,518 transportation, gambling, and entertainment and is predicated upon a 2016 Economic Impact Analysis performed by UNO. \$359,101,030 2023 \$225,951,735

Estimated Visitor Spend				
Lodging Spend	Non-Lodging Spend			
\$0	\$0			
\$11,231,346	\$17,849,777			
\$69,381,102	\$110,266,138			
\$78,640,132	\$124,981,347			
\$44,875,888	\$71,320,441			
	Lodging Spend \$0 \$11,231,346 \$69,381,102 \$78,640,132			

### **Summary of Event Activity**

Firm Events thru February 2020

				Occupied	Estimate	d by Event:
Dates	Event	Attendees	Room Nights	Space Days	Lodging Spend	Non-Lodging Spend
2/23/19-12/23/19	Squires Mardi Gras Ball	300	0	3	\$0	\$0
2/28/19-12/28/19	The Harlequins Mardi Gras Ball	650	0	3	\$0	\$0
2/29/19-12/30/19	Les Pierrettes Mardi Gras Ball	300	0	4	\$0	\$0
1/03/20-01/05/20	Wizard World Comic Con New Orleans	30,000	1,050	19	\$15,152,241	\$39,233,426
1/06/20-01/06/20	Kings Day Meeting	1,800	0	1	\$0	\$0
1/11/20-01/13/20	College Football Playoff Fan Central	65,000	37,400	75	\$32,829,856	\$85,005,755
1/11/20-01/12/20	Krewe of Apollo Mardi Gras Ball	300	0	3	\$0	\$0
1/16/20-01/18/20	DQ Expo	1,200	5,330	20	\$606,090	\$1,569,337
1/17/20-01/20/20	Halloween & Party Expo	5,000	9,117	36	\$2,525,374	\$6,538,904
1/18/20-01/20/20	Mardi Gras Extravaganza	4,000	2,000	8	\$1,515,224	\$3,923,343
1/18/20-01/19/20	New Orleans Blastoff	6,500	1,500	10	\$2,462,239	\$6,375,432
1/22/20-02/22/20	Ochsner Leadership Kickoff	2,000	0	5	\$0	\$0
1/23/20-01/26/20	New Orleans Gift and Jewelry Show	8,000	200	8	\$0	\$0
1/25/20-01/26/20	Endymion Coronation	5,000	200	10	\$0	\$0
1/25/20-01/31/20		3,500	4,900	28	\$1,767,761	\$4,577,233
1/26/20-01/28/20	STS 56th Annual Meeting	5,000	8,760	28	\$2,525,374	\$6,538,904
1/26/20-01/28/20	ATSSA Annual Convention & Traffic Expo	3,100	6,253	20	\$1,565,732	\$4,054,121
1/31/20-02/01/20	NOMTOC Ball	2,000	0	3	\$0	\$0
2/01/20-02/01/20	Nyx Myx	4,000	250	8	\$0	\$0
2/04/20-02/06/20	Underwater Intervention Expo	1,800	544	9	\$909,134	\$2,354,006
2/04/20-02/05/20	KeHE Summer Selling Show	1,800	2,305	26	\$909,134	\$2,354,006
	Rock 'N' Roll New Orleans Marathon	20,000	5,080	5	\$7,576,121	\$19,616,713
2/07/20-02/09/20	New Orleans Jazz Invitational	4,000	750	8	\$2,020,299	\$5,231,123
2/10/20-02/11/20	CAMEX NACS Campus Market Expo	4,300	9,199	22	\$2,171,821	\$5,623,458
	True Value Market 2020 Spring Expo	10,000	9,625	69	\$5,050,747	\$13,077,809
	Mystic Krewe Femme Fatale Gala	2,000	0	3	\$0	\$0
	Orpheus Orpheuscapade	6,000	500	19	\$0	\$0
	Krewe of NYX Parade Day Luncheon	2,850	0	1	\$0	\$0
	ZULU Coronation Ball	18,000	500	16	\$0	\$0
	Endymion Extravaganza	8,000	0	10	\$0	\$0
	Bacchus Rendezvous	8,500	500	17	\$0	\$0
otals:	Events - 31	234,900	105,963	497	\$79.6	\$206.1





Notes: "Occupied Space Days" represent the total number of days a hall and/or ballroom is in active event-related use.

"Lodging Spend" reflects money spent by visitors on hotel rooms and is predicated on 2016 Economic Impact Analysis performed by UNO.

"Non-Lodging Spend" reflects money spent on meals, bars, shopping, transportation, gambling, and entertainment and is predicated on 2016 Economic Impact Analysis performed by UNO.





# **MCCNO** Marketing Report



### HEADQUARTER HOTEL



#### Key features of the Headquarter Hotel project include:

- h 1,200 guest rooms
- 150,000 square feet of meeting and event space
- Multiple dynamic food and beverage and retail outlets
- Connected to the Convention Center

Designed to reflect the authentic and unique history and culture of New Orleans.





For more information, please visit advantagenola.com,



# It's 'APPening this Thursday!

### Formal launch of SEBConnect Mobile App

Thursday, October 10 5:00 p.m. - 7:00 p.m. New Orleans Ernest N. Morial Convention Center Rivergate Room (near Julia St. Entrance)

### PARKING INFORMATION: \$5.00 discounted parking per car will be provided at the Riverwalk "Whale" Lot (Julia St. and Convention Center Blvd).

RSVP to <u>rspencer@mccno.com</u>.



Copyright © 2019 New Orleans Ernest N. Morial Convention Center, All rights reserved. You are receiving this email because you are a current MCCNO Vendor.

#### Our mailing address is:

New Orleans Ernest N. Morial Convention Center 900 Convention Center Blvd. New Orleans, LA 70130

Add us to your address book

unsubscribe from this list update subscription preferences



# iPhone Users, you're now one app closer to opportunity.

Introducing SEB Connect, the Convention Center's small business contracting app for Android and iOS. Download it. Register your business. Find and bid on opportunities.

For more information visit https://exhallnola.com.



Copyright © 2019 New Orleans Ernest N. Morial Convention Center, All rights reserved. You are receiving this email because you are a current MCCNO Vendor.

Our mailing address is: New Orleans Ernest N. Morial Convention Center 900 Convention Center Blvd. New Orleans, LA 70130

Add us to your address book

unsubscribe from this list update subscription preferences



Top: Some of the first buses to arrive at the New Orleans Ernest N. Morial Convention Center's Transportation Center await passengers.



Left: The Transportation Center's Shuttle Hub with the Convention Center in the background. Right: An aerial view of the Transportation Center's Taxi and Rideshare Zone.

## First-Ever Comprehensive Convention Center Transportation Center Opens To Rave Reviews

The New Orleans Ernest N. Morial Convention Center opened its new Transportation Center for buses, shuttles, taxis and ride shares to rave reviews. The Convention Center made a significant investment to improve public safety and convenience of residents, local commuters and event attendees by eliminating shuttles, taxis and ride-shares on the boulevard that fronts the Center. The Transportation Center is the most well-designed and functional transportation center of any Convention Center in the U.S., as expressed by planners who first used it recently.

"The AAO-HNSF conference attendees found the Transportation Center's central location convenient, easy to navigate, and admired it's modern design," said Tami L. Rollins, CMP, CEM, Director, Global Education, Meetings, and Strategic Partnerships, AAO-HSNF.

<u>The AAO-HSNF (American Academy of Otolaryngology – Head and Neck Surgery) Annual</u> <u>Meeting & OTO Experience</u> was the first group to use the Transportation Center which attracted more than 9,000 otolaryngologist head and neck surgeons from more than 80 countries with more than 250 exhibiting companies.

"Having managed thousands of transportation systems in several convention centers all over the US, we have seen and experienced different transportation areas. The new "Transportation Center" at the New Orleans Ernest N. Morial Convention Center is a welcomed update to the property," said Sam A. Spadavecchia, Director of Sales & Marketing, CMAC, LLC – Convention & Event Transportation Management.

"A large construction project is always frightful for us as we approach a program, but our experience last week was smooth and painless. We welcomed having a centralized location for all transportation needs for all attendees," Spadavecchia continued.

The construction of the Transportation Center is part of a \$557 million five-year modernization plan that will transform the planner and guest experience including reimagined meeting rooms, restrooms and public spaces. Negotiations are underway to develop a 1,200 room headquarters hotel connected to the Center that will be surrounded by a 39-acre mixed-use project with unique retail, dining and entertainment options.

The next major milestone will be the opening of the Pedestrian Park, expected in late 2020. It will be a lushly landscaped park the length of the Convention Center that will include communal gathering areas, public art, water features and outdoor event space.

For a list of major construction milestones, visit advantagenola.com.





Left: Coming in 2020, a transformation of Convention Center Boulevard to a tree-lined pedestrian park. Right: Coming in 2024, the Convention Center's new Headquarter Hotel.

Copyright © 2019 New Orleans Ernest N. Morial Convention Center, All rights reserved. You are receiving this email because you are a leader in the New Orleans Hospitality Industry.

Our mailing address is: New Orleans Ernest N. Morial Convention Center 900 Convention Center Blvd. New Orleans, LA 70130

Add us to your address book

Want to change how you receive these emails? You can <u>update your preferences</u> or <u>unsubscribe from this list</u>.





# Media Impact Report



# Media Report October 2019



Outlet Name	Impressions	Headline/ Summary	Date
Convention Center Coverage			
IAVM Newsletter		New Orleans Ernest N. Morial Convention Center Conducts Successful Fire Drill	10/2/2019
IAVM Newsletter		New Orleans Convention Center Named a "Top Workplace"	10/2/2019
The Meetings Magazine	9,124	First-Ever Comprehensive Convention Center Transportation Center Opens To Rave Reviews	10/7/2019
PMCA	187,904	Moving the Needle on Food Donations from Events (Article highlights MCCNO's Bethel Colony Donation)	10/9/2019
The New Orleans Agenda		New Orleans Convention Center Authority Launches Latest Expansion (SEB Connect App)	10/10/2019
The Meetings Magazine	9,124	New Orleans Convention Center Authority Launches Latest Expansion (SEB Connect App)	10/11/2019
New Orleans City Business	50,950	Convention Center launches new app to help small businesses (SEB Connect App)	10/11/2019
Nola.com	3,830,069	Morial Convention Center leaders propose new terms for financing of 1,200-room hotel	10/15/2019
WBOC-TV + 49 More	433,550	New Orleans Convention Center Authority Launches Latest Expansion (SEB Connect App)	10/16/2019
Diversity MBA Magazine	925,000	New Orleans Convention Center Authority Launches Latest Expansion (SEB Connect App)	10/17/2019
New Orleans Gambit	185,000	Convention Center authority seeks public input on hotel project	10/21/2019
Biz New Orleans	28,622	Convention Center hires Linda Baynham as Director, Sustainability & Corporate Social Responsiblility	10/23/2019
The Lens	29,581	At meeting this week, more details emerge on new convention center hotel deal (Public Comments)	10/23/2019
New Orleans City Business	50,950	5 developers in running for Convention Center mixed-use district	10/29/2019
Nola.com	3,830,069	Morial Convention Center attracts these 5 groups seeking to develop its 'entertainment district'	10/29/2019
The Meetings Magazine	9,124	More Details Emerge On New Convention Center Hotel Deal	10/30/2019
Canal Street Beat		These Are The Five Possible Convention Center Site Developers	10/30/2019

#### TOTALS:

Articles/News Segments:	16
Media Impressions:	9,579,067
MCCNO Website Impressions:	35,573
Facebook Likes:	15,505





# **New Releases & Publications**







**FOR IMMEDIATE RELEASE** October 15, 2019 **CONTACT:** Communications Department Phone: 504.582.3027, E-mail: <u>comm@mccno.com</u>

### Convention Center Authority To Hold Public Meeting On Planned Headquarters Hotel Project

Authority Obtains Significant Concessions from Hotel Developer to Benefit of City and State

The Ernest N. Morial Convention Center Exhibition Hall Authority ("Authority") will hold a Public Meeting on **Monday, October 21st** to solicit public comment on its plans to develop a 1,200 room hotel attached to the Convention Center. The meeting will be held beginning at 6 p.m. in room 220 on the 2nd floor of the Convention Center above Hall B.

In May 2018, the Authority authorized its Executive Vice President, Michael Sawaya, to negotiate terms for the hotel and will continue its diligence process until a final financial closing takes place early next year. The new headquarters hotel is a central element in the Authority's \$557 million five-year capital improvement plan that includes transformative upgrades to the Convention Center, development of a pedestrian park that is currently under construction, and a 39-acre mixed-use development.

According to Authority Executive Vice President, Michael J. Sawaya, "The public meeting is designed to encourage local resident and business owner engagement in the largest investment in our city's hospitality infrastructure in decades. We are excited by the plans that have developed, the progress we have made in our negotiations with the developer, and how this project will make us more competitive with other leading tourism destinations. As we continue forward, we understand that issues of importance to the public must also be taken into account as we move toward finalizing this milestone agreement."

The newly negotiated proposed agreement represents a significant improvement in economic benefits for the City of New Orleans and State of Louisiana including a reduction of the financial incentive offered to the developer to 17% - far below an industry average of 37% on similar convention center headquarters hotel development projects.

#### Authority To Hold Public Meeting October 15, 2019 Page Two of Three

Other concessions obtained by the Authority through these negotiations include:

- A property tax payment to the City of New Orleans estimated to be between \$3 million and \$5 million annually (previously no rebate was contemplated);
- A developer obligation of \$250,000 in ground lease payments, escalating at 2% per year (the initial draft agreement contained no such provision);
- A change in ownership of the hotel parking garage from the Developer to the Convention Center Authority, which will receive \$300,000 per year in lease fees.

"The concessions we have been able to obtain represent a "sizeable win" for the people of Louisiana and for our city and state governments," said Melvin Rodrigue, Chairman of the Ernest N. Morial New Orleans Exhibition Hall Authority. "These concessions can give the taxpaying public confidence that the path we are on is the right one for our city and state – a path that will lead to the creation of 1,900 net new permanent jobs and the generation of more than \$282 million total economic impact and generate \$18 million new tax dollars for the City of New Orleans, and \$6 million new tax dollars for the State, all while bringing a long underdeveloped part of our city's riverfront back into productive commerce."

During the 2019 state legislative session, legislators overwhelmingly passed HB 617/SB which grants the Convention Center Authority the ability to own the planned hotel after the bonds used to finance the hotel are retired.

Note: Due to on-going construction along Convention Center Boulevard, persons attending are urged to park in the "whale lot" in front of the Riverwalk Outlet Mall or, if arriving on foot, should cross the Boulevard and enter at Julia Street to ensure their personal safety. Convention Center staff will be available to help direct attendees to the meeting.

#### About the New Orleans Ernest N. Morial Convention Center

With 1.1 million square feet of prime exhibit space, in an entirely contiguous hall, the New Orleans Ernest N. Morial Convention Center provides the largest single exhibit space in the country. The New Orleans Ernest N. Morial Convention Center features an award winning staff and first class amenities, and is the sixth largest convention center in the nation. A consistent Top 10 host of the largest conventions and tradeshows in the nation annually, the Convention Center is also one of the city's "Top Workplaces." A leading contributor to the city's robust tourism economy, the Convention Center's event activity has produced \$90.1 billion in economic impact since its 1985 opening, including \$5.7 billion in new tax revenue for state and local governments.

#### Authority To Hold Public Meeting October 15, 2019 Page Three of Three

#### About the Ernest N. Morial New Orleans Exhibition Hall Authority

The Ernest N. Morial New Orleans Exhibition Hall Authority's (Authority) exclusive mission is to finance, construct and operate facilities in order to attract and conduct conventions, trade shows and other events that support and expand the economy of both the State of Louisiana and New Orleans Region. The Authority is composed of a 13-member board of commissioners, nine appointed by the Governor of Louisiana, and three appointed by the Mayor of New Orleans. Since 1985, event activity at the New Orleans Ernest N. Morial Convention Center has produced \$90.1 billion in economic impact since its 1985 opening, including \$5.7 billion in new tax revenue for state and local governments.

###





900 Convention Center Blvd. • New Orleans, LA 70130 www.mccno.com

**FOR IMMEDIATE RELEASE** November 12, 2019 **CONTACT:** Communications Department Phone: 504.582.3027, E-mail: <u>comm@mccno.com</u>

#### New Orleans Ernest N. Morial Convention Center Bike Patrol Completes IPMBA Certification Course

In October, the New Orleans Ernest N. Morial Convention Center Bike Patrol completed an important certification course in order to bolster the safety of the building and its guests. The course, accredited by the International Police Mountain Bike Association, reinforced the training of the Convention Center's Bike Patrol through night operations, bike maintenance, and other important tactical operations.

The course, conducted by Tulane Police Lieutenant Stanley Cosper Sr., included written and practical portions, and taught the patrol vital skills they can use in situations that arise often during the average day at the Convention Center, such as effectively navigating through crowds, how to ascend and descend stairways, and quickly responding to service calls.

"This training is very important for our safety, protecting our campus and being highly visible to our staff and attendees," said David Black, Public Safety Manager of the New Orleans Ernest N. Morial Convention Center. "The bike patrol is one of the many ways that we share our commitment to safety here at the Convention Center. They serve a critical function in our safety operations, which is why keeping them up to date with the latest training is vital to our mission."

The New Orleans Ernest N. Morial Convention Center currently employs five full-time bike patrol officers who will service all of the Convention Center's 120+ events in 2019.

(More)

Convention Center Bike Patrol Completes Certification Course November 12, 2019 Page Two of Two



Officers with the New Orleans Ernest N. Morial Convention Center Bike Patrol

#### About the New Orleans Ernest N. Morial Convention Center

With 1.1 million square feet of prime exhibit space, in an entirely contiguous hall, the New Orleans Ernest N. Morial Convention Center provides the largest single exhibit space in the country. The New Orleans Ernest N. Morial Convention Center features an award winning staff and first class amenities, and is the sixth largest convention center in the nation. A consistent Top 10 host of the largest conventions and tradeshows in the nation annually, the Convention Center is also one of the city's "Top Workplaces." A leading contributor to the city's robust tourism economy, the Convention Center's event activity has produced \$90.1 billion in economic impact since its 1985 opening, including \$5.7 billion in new tax revenue for state and local governments.

###







**FOR IMMEDIATE RELEASE** October 29, 2019 **CONTACT:** Communications Department Phone: 504.582.3027, E-mail: <u>comm@mccno.com</u>

# Convention Center Authority Receives Responses to RFQ for Master Developer

The Ernest N. Morial New Orleans Exhibition Hall Authority (Authority), the governing board of the New Orleans Ernest N. Morial Convention Center, received five responses to a Request for Qualifications to identify a Master Developer for its planned mixed-use, upriver development. A nationwide Request for Qualifications (RFQ) was issued in September, 2019.

The five qualified responses came from the following firms:

- Atomic Entertainment
- The Domain Companies
- River Park Neighborhood Investors, LLC
- Provident Realty Advisors, McDonnel Construction Services, and Provident Resources Group
- A Joint Venture Between Woodward, Leventhal, and Carpenter & Company, Inc.

All five firms will be interviewed, and a short-list of Master Developers will be issued a request for proposal (RFP).

"We are very pleased with the amount of interest and the number of qualified firms responding. These 40 acres are some of the last undeveloped urban real estate in the country, and will be one of the most important and transformative developments for New Orleans and the State of Louisiana in decades," said Authority Executive Vice President, Michael J. Sawaya.

The Authority envisions that the 20 acres will be for a mixed-use development to complement a convention center headquarters hotel already in negotiations. The Authority expects the masterplanned development to be reflective of the unique culture and history of New Orleans, and include elements not commonly found in other parts of the nation.

(More)

#### Convention Center Authority Receives Responses to RFQ for Master Developer October 29, 2019 Page Two of Two

The Master Developer, expected to be selected early next year, would enter into a long-term agreement with the Authority to create and execute a master-plan that includes residential, entertainment, and retail components.

In June of 2018, the Authority approved a \$557 million capital improvement plan that included funding to ready the site for development, as well as upgrades to both the interior and exterior of the Convention Center. A 7.5 acre pedestrian park fronting the entire length of the Convention Center is currently under construction, and a Transportation Center for shuttles, taxis, and ride shares recently opened to widespread acclaim.

Over the next five years, well over \$1 billion will have been invested into the Convention Center and its surrounding complex. This dynamic new economic development is expected to spawn additional private investments similar to the model of the New Orleans Warehouse District, which is home to several thousand residents, and features a vibrant dining, retail, and cultural scene.

For updates on these and other developments, go to advantagenola.com.

#### About the New Orleans Ernest N. Morial Convention Center

With 1.1 million square feet of prime exhibit space, in an entirely contiguous hall, the New Orleans Ernest N. Morial Convention Center provides the largest single exhibit space in the country. The New Orleans Ernest N. Morial Convention Center features an award winning staff and first class amenities, and is the sixth largest convention center in the nation. A consistent Top 10 host of the largest conventions and tradeshows in the nation annually, the Convention Center is also one of the city's "Top Workplaces." A leading contributor to the city's robust tourism economy, the Convention Center's event activity has produced \$90.1 billion in economic impact since its 1985 opening, including \$5.7 billion in new tax revenue for state and local governments.

#### About the Ernest N. Morial New Orleans Exhibition Hall Authority

The Ernest N. Morial New Orleans Exhibition Hall Authority's (Authority) exclusive mission is to finance, construct and operate facilities in order to attract and conduct conventions, trade shows and other events that support and expand the economy of both the State of Louisiana and New Orleans Region. The Authority is composed of a 13-member board of commissioners, ten appointed by the Governor of Louisiana, and three appointed by the Mayor of New Orleans. Since 1985, event activity at the New Orleans Ernest N. Morial Convention Center has produced \$90.1 billion in economic impact since its 1985 opening, including \$5.7 billion in new tax revenue for state and local governments.





900 Convention Center Blvd. • New Orleans, LA 70130 www.mccno.com

**FOR IMMEDIATE RELEASE** October 23, 2019 **CONTACT:** Communications Department Phone: 504.582.3027, E-mail: <u>comm@mccno.com</u>

### New Orleans Ernest N. Morial Convention Center Names New Director of Sustainability & Corporate Social Responsibility

The New Orleans Ernest N. Morial Convention Center's award-winning sustainability program has proven to be a model of excellence through its innovations in energy efficiency, composting and recycling, and more. The Convention Center continues to lead the way to a greener future by establishing a Director of Sustainability and Corporate Social Responsibility and naming **Linda Baynham** to the position.

In this role, Baynham will focus on establishing company-wide sustainability and corporate social responsibility goals through initiatives on new construction projects, existing assets, and sustainability programs. She will also work to expand and build upon the Convention Center's reputation as a leader in community and environmental service. Baynham will continue to pursue the Center's LEED v4.1 "Silver" Certification in Existing Building Operations and Maintenance (EBOM).

"I look forward to Linda's leadership and placing New Orleans in the national spotlight within our industry and the 'Green Community," said Adam J. Straight, Vice President – Operations at the New Orleans Ernest N. Morial Convention Center.

Baynham joins the Convention Center with more than 20 years of experience in the environmental, energy, and utility sectors. As a consultant for major clients like Entergy New Orleans, Franklin Energy, Aptim, and CLEAResult, Baynham was able to help businesses and residential customers reduce their energy use through the design and implementation of several energy efficiency programs like the New Orleans City Council and Entergy New Orleans Energy Smart program, , Energy Star's "Change a Light" Program, and more.

### Convention Center Names New Director of Sustainability & Corporate Social Responsibility October 23, 2019 Page Two of Three

Baynham holds an M.B.A. in Finance from Tulane University, an M.S. in Energy Policy from the University of Wisconsin-Madison, and a B.A. in physics from Colorado College. Baynham is a LEED Accredited Professional, and is a Certified Energy Manager and GPRO Green Building Operations Trainer. She also brings experiences from prestigious state and national organizations such as the White House Office on Environmental Policy, the Louisiana State Governor's Office of Costal Activities, and the Louisiana Chapter of the U.S. Green Building Council.

A Seattle native, Baynham has also served as a professor for Tulane's Freeman School of Business and is a 5-year member of the Krewe des Fleurs, an all-female "sustainable" Mardi Gras marching group.

What started in 2010 with the computerization of the Convention Center's Energy Management System has blossomed into a culture of sustainability-focused practices. Currently, the New Orleans Ernest N. Morial Convention Center reduces its energy usage by using energy efficient LED lighting in the majority of the building, and reduces its water usage by using more reliable and efficient water saving devices. The Convention Center has also established recycling and composting programs, and continues sustainability-focused practices in other areas, like green construction, transportation, and more.

The New Orleans Ernest N. Morial Convention Center continues to lead the way into an energy efficient future by continuing research on projects such as generating renewable energy by installing solar panels on the Convention Center roof, replacing all existing water fountains to a more environmentally-friendly model, and potentially utilizing rain water for green space irrigation and restroom facilities.

With Baynham leading the charge, the Convention Center will serve as a model for the local hospitality industry to develop higher sustainability standards and objectives, and create a positive sustainability community, thereby attracting events and businesses to New Orleans.

Convention Center Names New Director of Sustainability & Corporate Social Responsibility October 23, 2019 Page Three of Three



Linda Baynham Sustainability and CSR Director, New Orleans Ernest N. Morial Convention Center

### About the New Orleans Ernest N. Morial Convention Center

With 1.1 million square feet of prime exhibit space, in an entirely contiguous hall, the New Orleans Ernest N. Morial Convention Center provides the largest single exhibit space in the country. The New Orleans Ernest N. Morial Convention Center features an award winning staff and first class amenities, and is the sixth largest convention center in the nation. A consistent Top 10 host of the largest conventions and tradeshows in the nation annually, the Convention Center is also one of the city's "Top Workplaces." A leading contributor to the city's robust tourism economy, the Convention Center's event activity has produced \$90.1 billion in economic impact since its 1985 opening, including \$5.7 billion in new tax revenue for state and local governments.





900 Convention Center Blvd. • New Orleans, LA 70130 www.mccno.com

**FOR IMMEDIATE RELEASE** October 31, 2019 **CONTACT:** Communications Department Phone: 504.582.3027, E-mail: <u>comm@mccno.com</u>

### New Orleans Ernest N. Morial Convention Center Names Director of Marketing and Communications

**Rosalie Mortillaro** has been named Director of Marketing and Communications at the New Orleans Ernest N. Morial Convention Center – the sixth largest convention center in the nation. Mortillaro is a sixteen-year veteran of the Convention Center, having previously served for twelve years as the Communications Manager, and for four years as a Communications Specialist.

In her new role, Mortillaro will helm the Creative Services Unit and oversee the planning, development, design, and production of all marketing strategies for internal and external customers. Mortillaro will play a key role in developing marketing and communications strategies as the Center continues with a \$557 million improvement plan for a mixed-use upriver development, pedestrian park, transportation center, plus interior and exterior building upgrades. A new headquarters hotel is also planned for the development area.

Mortillaro holds a Bachelor of Arts Degree in Communications from the University of New Orleans, and is a past Vice President of Communications for the International Association of Business Communicators – New Orleans Chapter.

Convention Center Names Director of Marketing and Communications October 31, 2019 Page Two of Two



Rosalie Mortillaro, Director of Marketing and Communications New Orleans Ernest N. Morial Convention Center

### About the New Orleans Ernest N. Morial Convention Center

With 1.1 million square feet of prime exhibit space, in an entirely contiguous hall, the New Orleans Ernest N. Morial Convention Center provides the largest single exhibit space in the country. The New Orleans Ernest N. Morial Convention Center features an award winning staff and first class amenities, and is the sixth largest convention center in the nation. A consistent Top 10 host of the largest conventions and tradeshows in the nation annually, the Convention Center is also one of the city's "Top Workplaces." A leading contributor to the city's robust tourism economy, the Convention Center's event activity has produced \$85.7 billion in economic impact since its 1985 opening, including \$5.4 billion in new tax revenue for state and local governments.

###





**FOR IMMEDIATE RELEASE** November 11, 2019 **CONTACT:** Communications Department Phone: 504.582.3027, E-mail: <u>comm@mccno.com</u>

### NOLA ChristmasFest Gifting Holiday Cheer to Military and First Responders with ½ Off Friday Admissions

### NOLA ChristmasFest, the largest indoor holiday event on the Gulf Coast, returns to downtown New Orleans December 20<sup>th</sup>

NEW ORLEANS – **NOLA ChristmasFest** presented by *Coca-Cola* may be decked out in red, white, and green décor, but the largest indoor holiday event on the Gulf Coast is gifting half-off entries on Fridays to service members who defend and honor the red, white, and blue. Military service members, including Veterans and first responders who bring their official Military ID card, Veteran ID card or other valid identification will receive a discounted entry of just \$10 for tickets purchased at the door.

NOLA ChristmasFest will open every day, rain or shine, from 11 a.m. until 9 p.m., December 20-31, including special hours on Christmas Eve, Christmas Day, and New Year's Eve.

With over 300,000 sq. ft. of holiday entertainment, military service members and first responders can enjoy ice skating, giant ice slides, holiday characters, amusement rides, themed inflatables, arts and crafts, and much more inside Hall H at the New Orleans Ernest N. Morial Convention Center along the Mississippi Riverfront.

Other attractions include a walk-through Gingerbread House, a step-inside snow globe for selfies, a snowball fight area, entertainment, and a Yuletide Craft Market. NOLA ChristmasFest's newest addition this year is the Tinsel Terrace Tavern for adults to enjoy beverages away from the hustle and bustle.

(More)

### NOLA ChristmasFest Tickets Now on Sale Page Two of Four November 11, 2019

Buy online today and save time waiting in line at the Box Office! Online tickets are available via <u>Ticketmaster.com</u>. Tickets may also be purchased in-person at the Convention Center box office, located in front of Lobby I, beginning Friday, December 20, 2019.

General Admission Tickets include access to all rides and activities within the festival. Tickets are \$20 on weekdays and \$25 on Saturday and Sunday. Tickets grant you a single admission on the day of your choice between the dates of December 20-December 31. Individual ticket purchase is required on those ages 2 and up.

### NOLA ChristmasFest by the numbers:

- Nearly 350,000 sq.ft. of holiday fun
- 50,000 attendees
- 7,280 sq. ft. ice rink
- 2 15 ft. high ice slides

- 3 bounce houses in the Tiny Tot Zone
- 50 ft. Ferris Wheel
- 15 ft. step-inside snow globe
- And more!

NOLA ChristmasFest is also a great place for birthday parties and corporate events. Special group pricing and party areas are available for a party of 15 people or more. Advanced sales end December 15, 2019. Advanced group pricing is \$15 per person. More information: https://nolachristmasfest.com/group-sales-parties/

Parking is available across from NOLA ChristmasFest's Hall H entrance. Visitors are encouraged to take advantage of very affordable <u>Papa Noel hotel rates</u> to enhance their holiday stays.

For more information, visit https://nolachristmasfest.com.

### About the New Orleans Ernest N. Morial Convention Center

With 1.1 million square feet of prime exhibit space, in an entirely contiguous hall, the New Orleans Ernest N. Morial Convention Center provides the largest single exhibit space in the country. The New Orleans Ernest N. Morial Convention Center features an award-winning staff and first-class amenities and is the sixth-largest convention center in the nation. A consistent Top 10 host of the largest conventions and tradeshows in the country annually, the Convention Center is also one of the city's "Top Workplaces." A leading contributor to the city's robust tourism economy, the Convention Center's event activity has produced \$90.1 billion in economic impact since its 1985 opening, including \$5.7 billion in new tax revenue for state and local governments.

NOLA ChristmasFest Tickets Now on Sale Page Three of Four November 11, 2019



Enjoy 15' ice slides and ice-skating at the 7th annual NOLA ChristmasFest December 20-31 at the New Orleans Ernest N. Morial Convention Center.



NOLA ChristmasFest brings holiday cheer for the entire family with ice-skating, carnival rides, and much more December 20-31 at the New Orleans Ernest N. Morial Convention Center.

NOLA ChristmasFest Tickets Now on Sale Page Four of Four November 11, 2019



NOLA ChristmasFest presented by *Coca-Cola* opens December 20-31 at the New Orleans Ernest N. Morial Convention Center. Tickets on sale at www.nolachristmasfest.com.







**FOR IMMEDIATE RELEASE** November 13, 2019 **CONTACT:** Communications Department Phone: 504.582.3027, E-mail: <u>comm@mccno.com</u>

### Ernest N. Morial New Orleans Exhibition Hall Authority Chairman Inducted into Louisiana Restaurant Association Hall of Fame

**Melvin Rodrigue**, Chairman of the Ernest N. Morial New Orleans Exhibition Hall Authority (Authority), the governing board of the New Orleans Ernest N. Morial Convention Center, was recently inducted to the Louisiana Restaurant Association Hall of Fame. Rodrigue, a philanthropist and advocate for the City of New Orleans, is also the President and CEO of Galatoire's, one of the most acclaimed restaurants in New Orleans.

The Louisiana Restaurant Association Hall of Fame recognizes those who have exhibited extraordinary dedication to the restaurant industry. As a member of the Authority, Rodrigue spearheaded efforts to establish NOCHI, the New Orleans Culinary and Hospitality Institute. Under Rodrigue's leadership, the Authority made a \$12 million investment into the school, purchasing its eventual headquarters, with the goal of training the next generation of food and hospitality professionals in New Orleans. The school features two culinary teaching labs, two baking and pastry labs, a restaurant lab, a beverage lab, a large event center including a production kitchen, and traditional classrooms.

Rodrigue is the founder of The Galatoire Foundation, a non-profit organization which serves as a way for his restaurant to give back to the community. Established in 2010, the foundation facilitates numerous community activities and donation drives, including a twiceannual fundraiser that has raised more than \$2.2 million for the people of New Orleans.

However, Rodrigue's commitment to the city of New Orleans goes far beyond his already distinguished career in the Restaurant industry. As a member of the Authority, he helped contribute more than \$100 million to improving the infrastructure of New Orleans. From crime prevention cameras throughout the city to increased funding for the sewer and water board, Rodrigue has been at the forefront of discussions and major legislation changes that has allowed for increased investment in the city's critical infrastructure

NOEHA Chairman Inducted Into LRA Hall of Fame November 13, 2019 Page Two of Three



Melvin Rodrigue (Left), Chairman, Ernest N. Morial New Orleans Exhibition Hall Authority, accepting his induction into the LRA Hall of Fame from Paul Rotner (Right), 2019 Chair of the Louisiana Restaurant Association



Melvin Rodrigue (Left), Chairman, Ernest N. Morial New Orleans Exhibition Hall Authority, after accepting his induction into the LRA Hall of Fame from Paul Rotner (Right), 2019 Chair of the Louisiana Restaurant Association

### NOEHA Chairman Inducted Into LRA Hall of Fame November 13, 2019 Page Three of Three

### About the New Orleans Ernest N. Morial Convention Center

With 1.1 million square feet of prime exhibit space, in an entirely contiguous hall, the New Orleans Ernest N. Morial Convention Center provides the largest single exhibit space in the country. The New Orleans Ernest N. Morial Convention Center features an award winning staff and first class amenities, and is the sixth largest convention center in the nation. A consistent Top 10 host of the largest conventions and tradeshows in the nation annually, the Convention Center is also one of the city's "Top Workplaces." A leading contributor to the city's robust tourism economy, the Convention Center's event activity has produced \$90.1 billion in economic impact since its 1985 opening, including \$5.7 billion in new tax revenue for state and local governments.

#### About the Ernest N. Morial New Orleans Exhibition Hall Authority

The Ernest N. Morial New Orleans Exhibition Hall Authority's (Authority) exclusive mission is to finance, construct and operate facilities in order to attract and conduct conventions, trade shows and other events that support and expand the economy of both the State of Louisiana and New Orleans Region. The Authority is composed of a 13-member board of commissioners, ten appointed by the Governor of Louisiana, and three appointed by the Mayor of New Orleans. Since 1985, event activity at the New Orleans Ernest N. Morial Convention Center has produced \$90.1 billion in economic impact since its 1985 opening, including \$5.7 billion in new tax revenue for state and local governments.

###





**FOR IMMEDIATE RELEASE** October 29, 2019 **CONTACT:** Communications Department Phone: 504.582.3027, E-mail: <u>comm@mccno.com</u>

### NOLA ChristmasFest Returns to Downtown New Orleans December 20<sup>th</sup>; Tickets On Sale Online Starting November 1<sup>st</sup>

### NOLA ChristmasFest transforms 350,000 sq. ft. of convention space into an aweinspiring indoor "winter wonderland"

NEW ORLEANS – It's the most magical time of the year, and with nearly 350,000 sq. ft. of holiday entertainment, **NOLA ChristmasFest**, presented by *Coca-Cola* promises to dazzle locals and visitors alike with eye-popping attractions and activities for both kids and adults including carnival rides, giant ice slides, ice skating, inflatables, snowball fights, Santa and friends, Gingerbread Village, Christmas Tree display and so much more! Even toddlers can get into the action in our Tiny Tot Zone Bounce Houses, designed especially for little ones.

This year, NOLA ChristmasFest, produced by the New Orleans Ernest N. Morial Convention Center, will offer "<u>Skating With Santa</u>," a chance for children to ice skate with Santa Claus and his North Pole friends before the doors open to the general public. Donuts, coffee, and hot cocoa will be served. *(Separate ticket purchase required.)* 

Other attractions include a walk-through Gingerbread House, a step-inside snow globe for selfies, snowball fight area, entertainment, and a Yuletide Craft Market. NOLA ChristmasFest's newest addition this year is the Tinsel Terrace Tavern for adults to enjoy beverages away from the hustle and bustle.

NOLA ChristmasFest will open every day, rain or shine, from 11 a.m. until 9 p.m., December 20-31, including special hours on Christmas Eve, Christmas Day, and New Year's Eve.

Buy Online and save time waiting in line at the Box Office! Online tickets are available via <u>Ticketmaster.com</u> starting November 1, 2019. Tickets may also be purchased in-person at the Convention Center box office, located in front of Lobby I, starting Friday, December 20.

### NOLA ChristmasFest Tickets Now on Sale Page Two of Four October 29, 2019

General Admission Tickets include access to all rides and activities within the festival. Tickets are \$20 on weekdays, and \$25 on Saturday and Sunday. Tickets are good for a single admission on the specific day you choose between the dates of December 20-December 31. Individual ticket purchase is required on those ages 2 and up.

NOLA ChristmasFest by the numbers:

- Nearly 350,000 sq.ft. of holiday fun
- 50,000 attendees
- 7,280 sq. ft. ice rink
- Two 15 ft. high ice slides

- 3 bounce houses in the Tiny Tot Zone
- 50 ft. Ferris Wheel
- 15 ft. step-inside snow globe
- And more...

NOLA ChristmasFest is also a great place for birthday parties and corporate events. Special group pricing and party areas are available for a party of 15 people or more. Advanced sales end December 15, 2019. Advanced group pricing is \$15 per person. More information: https://nolachristmasfest.com/group-sales-parties/

Parking is available across from NOLA ChristmasFest's Hall H entrance. Visitors are encouraged to take advantage of very affordable <u>Papa Noel hotel rates</u> to enhance their holiday stays.

For more information, visit <u>https://nolachristmasfest.com</u>.

### About the New Orleans Ernest N. Morial Convention Center

With 1.1 million square feet of prime exhibit space, in an entirely contiguous hall, the New Orleans Ernest N. Morial Convention Center provides the largest single exhibit space in the country. The New Orleans Ernest N. Morial Convention Center features an award-winning staff and first-class amenities and is the sixth largest convention center in the nation. A consistent Top 10 host of the largest conventions and tradeshows in the nation annually, the Convention Center is also one of the city's "Top Workplaces." A leading contributor to the city's robust tourism economy, the Convention Center's event activity has produced \$90.1 billion in economic impact since its 1985 opening, including \$5.7 billion in new tax revenue for state and local governments.

NOLA ChristmasFest Tickets Now on Sale Page Three of Four October 29, 2019



Enjoy 15' ice slides and ice-skating at the 7<sup>th</sup> annual NOLA ChristmasFest December 20-31 at the New Orleans Ernest N. Morial Convention Center.



NOLA ChristmasFest brings holiday cheer for the entire family with ice-skating, carnival rides and much more December 20-31 at the New Orleans Ernest N. Morial Convention Center.

NOLA ChristmasFest Tickets Now on Sale Page Four of Four October 29, 2019



NOLA ChristmasFest presented by Coca-Cola opens December 20-31 at the New Orleans Ernest N. Morial Convention Center. Tickets on sale at www.nolachristmasfest.com.






# NOLA ChristmasFest Marketing Report



Join us at the only REAL ice skating rink in New Orleans!









FOR MORE INFORMATION VISIT NOLACHRISTMASFEST.COM



\* ICE SKATING RINK \* \* GIANT ICE SLIDES \* \* CARNIVAL RIDES \* \* LIFE-SIZE SNOW GLOBE \* INFLATABLES \* \* INDOOR FERRIS WHEEL \* LIVE ENTERTAINMENT \* CRAFTS \* TINSEL TERRACE TAVERN \* YULETIDE MARKET \* AND MORE! \*



NEW ORLEANS CONVENTION CENTER - HALL H

O f
 ONOLACHRISTMAS
 #NOLACHRISTMASFEST

## NOLA DECEMBER 20-31 2019 NEW ORLEANS CHRISTMASFEST

## Only 60 days before NOLA ChristmasFest begins, and we want you to BE PRESENT!

For 12 wonderful days this winter, nearly 50,000 visitors will experience the magic of the holiday season at NOLA ChristmasFest at the New Orleans Ernest N. Morial Convention Center.

It's not too late to be present! From December 20-31, 2019, NOLA ChristmasFest will offer indoor family fun featuring an ice rink, ice slides, carnival rides and inflatables, Santa, crafts and more. We want you, our hospitality partners, to be a part of the fun!

We invite your participation in the Gingerbread House Village, Christmas Tree Display, and Sponsorships. <u>There is limited availability</u>, so please contact us to reserve your spot now.

### Gingerbread House Village \*\*FREE to participate\*\*\*

Display your company's own predecorated gingerbread house in our Gingerbread House Village. As a Gingerbread House participant, you will receive:

 Two (2) passes to the NOLA ChristmasFest



- Logo with link on the NOLA ChristmasFest website
- Label with participant's company name in front of display

### CLICK HERE TO PARTICIPATE IN THE GINGERBREAD HOUSE VILLAGE

### Christmas Tree Display (\$150)

Showcase your company to our guests on a beautiful Christmas Tree. Bring your Christmas Tree decorations and trim your tree on-site at NOLA ChristmasFest on Thursday, December 12 and Friday, December 13. Consider making it a fun team-building activity for your staff!

As a Christmas Tree Sponsor you will receive:

- One (1) ten-foot undecorated artificial tree rental
- Two (2) passes to Nola ChristmasFest, good for any day.
- Logo with link on the NOLA ChristmasFest website
- Dedicated signage with logo in front of tree (22×48")

### CLICK HERE TO RESERVE YOUR SPOT IN OUR CHRISTMAS TREE DISPLAY

### **Event Sponsorship (Price Varies)**

Support NOLA ChristmasFest and get additional publicity for your company. We can customized a sponsorship package to your budget. Advertising options with your logo include:

- Dasher board in ice rink
- Julia Street marquee
- Attraction sponsorship

### Other sponsorship benefits include:

- Complimentary tickets for your clients or customers
- Opportunity to hold a giveaway, raffle or contest for NOLA





ChristmasFest attendees, and capture leads for your business through contest registration.

### CLICK HERE TO REQUEST SPONSORSHIP INFORMATION

Don't miss a great opportunity to support a wonderful family-friendly event and share your brand with tens of thousands of people this holiday season.

Availability is limited, so please reserve your spots today!

If you have additional questions, please contact us at promote@nolachristmasfest.com or 504-582-3072 and our elves will be in touch with further information.

NOLA ChristmasFest December 20-31, 2019 New Orleans Ernest N. Morial Convention Center New Orleans, LA

nolachristmasfest\_com

f 🔰 🖸

**Contact Us** 

Phone: 504-582-3072 | promote@nolachristmasfest.com





## **RESCON Marketing Report**



### <u>REMINDER</u> ResCon 2020: Call for Submissions



Don't forget to submit your session proposal ideas! ResCon is now accepting presentation proposals until November 15, 2019. This call solicits speaking and presentation opportunities for conference programming taking place April 28-30, 2020 at the New Orleans Ernest N. Morial Convention Center and in partnership with the National Governors Association.

This 3-day conference will bring the leadership and experience of the nation's governors, plus a diverse mix of disaster and resilience practitioners to explore profound and powerful topics that impact communities and economies worldwide.

### Important Dates

- Deadline for Proposals: Friday, November 15, 2019 at 5PM CST
- Notification of Speakers: January 15, 2020
- Conference Sessions: April 28-30, 2020

### Call for Submissions

The 2020 conference will focus on the following educational tracks:

- Resilient People: Socio-Economic Resilience
- Resilient Places: Critical Infrastructure and the Built Environment
- Resilient Finances: Insurance, Risk, and Investment
- Resilient Technologies: Cybersecurity and Other Tools
- Resilient Organizations: The Culture of Resilience
- Other Don't see a natural fit for your innovative session topic? That's okay. Any and all out-of-the box topic ideas will be considered.

#### <u>is to keep in mind when submitting a speaker (</u> <u>Important</u> it

### DO'S

- Diversity & Co-presenting presentation submissions are encouraged to reflect a diversity of presenters, including race, gender, geographical regions and countries, as well as viewpoints.
- Presentation Format case studies, concrete lessons learned, technical information and materials that practitioners can apply to their own work are strongly encouraged.
- <u>Creative Facilitation</u> presenters are encouraged to consider ways to engage the audience and make their session interactive and creative. Collaborative formats (peer discussions, panels, fireside chats) are preferred.

### DON'TS

- Presentations of academic or scientific studies are not encouraged unless the study has resulted in a best practice application or program.
- Speakers may not endorse specific products or services in their presentation. Private sector submitters may not use presentations as a means for business development or sales (there will be other opportunities at ResCon to conduct business development.)

### How to Apply

Interested presenters are asked to submit presentation abstracts and relevant speaker / presentation information through the **<u>online portal</u>** which is open through Friday, November 15, 2019 at 5pm CST sharp.

Presentations for the ResCon 2020 program are selected by the ResCon's Leadership Team's programming committee. Presenters will be notified by January 15, 2020. Questions regarding the conference program should be directed to show management through email: info@resconnola.com.

Thank you for your interest and support of ResCon 2020!

## Next ResCon: April 28 - 30, 2020 New Orleans Ernest N. Morial Convention Center New Orleans, LA resconnola.com (O) f Contact Us

Phone: 504-582-3072 | info@resconnola.com





# Proposed 2020 Board Schedule

2020 Board Meeting Schedule Ernest N. Morial New Orleans Exhibition Hall Authority New Orleans Public Facility Management, Inc.

January 22

February 19 (Earlier due to Mardi Gras)

March 25

April 22

May 27

June 24

July 22

August 26

September 23

October 28

November 18 (Earlier due to Thanksgiving)

December 16 (Earlier due to Christmas holiday)

Regular Board Meetings will be held in the ENMNOEHA Board Room at 2 p.m.





# NOEHA Agenda



## November 20, 2019 Agenda – page 1 of 2



The Board of Commissioners will convene and hold its regular meeting in The Authority Boardroom located on the Mezzanine level of the Convention Center and accessible at the Hall B entrance beginning at 2:00 PM. After the meeting is convened, the Board of Commissioners will consider the following items:

- I. Call to Order
- II. Public Comment

The Louisiana Open Meetings Law provides the public with the opportunity to address this board prior to it taking any action on an agenda item at the meeting. Members of the public can only speak to items that are on the agenda. A member of the public will need to specifically identify the agenda item on which he or she intends to speak and will be allowed 2 minutes to make comments. This is not a question and answer session where a member of the public can ask questions and demand answers of this Board of Commissioners.

- III. Approval of ENMNOEHA Board Meeting Minutes of October 23, 2019
- IV. Populous Architects, P.C. dba Populous Group, LLC Executive Architects Services for the Capital Improvement Plan
- V. Consent Agenda
  - A. Contracts
    - 1. Gallagher & Associates, LLC Design and Development Services for Interactive Display Change Order No. 5
    - 2. D.L. Daigle & Co., LLC Furnish and Install Concession Stand Renovations
    - 3. TEH Enterprise, LLC Furnish & Replace Chilled Water Pumps
    - 4. FMF Group LLC Remove and Replace Concrete in Parking Lots Change Order No. 1
  - B. Resolutions
    - 1. 2019.11 Amending Resolution No. 2018.10, Approving Executive Vice President to Execute Contracts for the Linear Park Project



## November 20, 2019 Agenda – page 2 of 2



- VI. Committee Reports (non-consent)
  - A. Finance & Audit Committee
    - 1. 2020 Budget Report
      - a. Operating & Non-Operating
      - b. Debt Service
      - c. Capital
    - 2. Financial Reports September 2019
    - 3. Contract Ratification: Resolution 2018.10
  - B. Insurance Committee
    - 1. Employee Health & Benefit Program
    - 2. Property & Casualty Program
  - C. Small & Emerging Business Committee
    - 1. Outreach & Initiative Report
- VII. Proposed 2020 Board Meeting Schedule
- VIII. Executive Session

Discussion of legal strategy subject to attorney-client privilege and prospective litigation regarding the Regional Transit Authority's continued legal obligations to the agreed upon portion of the 1% hotel occupancy tax to the ENMOEHA-Transit Fund.

- IX. Other Business
- X. Next Regularly Scheduled Meeting: Wednesday, December 18, 2019
- XI. Motion to Adjourn





# NOEHA Meeting Minutes



## Board Meeting Minutes October 23, 2019 – Pg. 1 of 2



### MEETING MINUTES OF THE BOARD OF COMMISSIONERS ERNEST N. MORIAL NEW ORLEANS EXHIBITION HALL AUTHORITY

A Meeting of Ernest N. Morial New Orleans Exhibition Hall Authority was held on Wednesday, October 23, 2019 in the Board Room at the Ernest N. Morial Convention Center – New Orleans, 900 Convention Center Boulevard, New Orleans, Louisiana.

President Rodrigue called the meeting to order at 2:15 p.m. and asked for a roll call. The results were as follows:

Dottie Belletto	Present
Ryan F. Berni	Absent
Stephen Caputo	Present
Alfred L. Groos	Present
Ronald Guidry	Present
Robert Hammond	Present
Eddie Jacobs	Absent
Freddie King, III	Absent
Steve Pettus	Present
Bonita Robertson	Absent
Melvin J. Rodrigue	Present
Michael Smith	Absent
Camille Whitworth	Present

The total number present at roll call was eight (8).

President Rodrigue asked the audience for public comment of agenda items. There were no public comments.

President Rodrigue requested a motion to approve the ENMNOEHA Board Meeting Minutes of September 25, 2019. Secretary Belletto moved approval, seconded by Commissioner Guidry. Motion approved.



## Board Meeting Minutes October 23, 2019 – Pg. 2 of 2



Treasurer Pettus moved approval on consent agenda items: (1) PSX, Inc. to Furnish and Install Sound Room Upgrades, (2) Resolution 2019.9 Granting Signature Authority to President & Chairman, (3) Resolution 2019.10 Approving execution of previously authorized Cooperative Endeavor Agreement and to authorize execution of conveyance document as provided in that previously authorized Cooperative Endeavor Agreement. Motion seconded by Vice President Groos. **Motion approved.** 

The following item was pulled from the consent agenda for further discussion:

Treasurer Pettus moved approval to contract with JCML L.L.C. dba Landis Construction Co., L.L.C. for Linear Park Changer Order No. 8. Motion seconded by Vice President Groos. Motion approved.

### Commissioner Berni entered the meeting at 2:19 p.m.

Ms. Alita Caparotta, Vice President of Finance & Administration, reviewed the August 2019 Financial Reports.

Secretary Belletto moved approval of the Contracts Executed: Resolution 2019.4. Motion seconded by Treasurer Pettus. Motion approved.

Ms. Alita Caparotta gave the Outreach & Initiative Report from the Small and Emerging Business Committee.

Treasurer Pettus moved approval to go into executive session at 2:39 p.m. to discuss the Legal Strategy Subject to Attorney-Client privilege and prospective litigation regarding the Regional Transit Authority's continued legal obligations to contribute the agree upon portion of the 1% Hotel Occupancy Tax to the ENMNOEHA-Transit Fund. Motion seconded by Commissioner Hammond. **Motion unanimously approved.** 

Secretary Belletto moved approval to come out of executive session at 3:09 p.m. Motion seconded by Commissioner Berni. Motion unanimously approved.

With no other business to come before the Board, Vice President Rodrigue asked for a motion to adjourn. Treasurer Pettus moved adjournment, seconded by Secretary Belletto. Motion approved and the meeting adjourned at 3:10 p.m.

ATTEST:

DOTTIE BELLETTO, SECRETARY





# Populous Architects, P.C. dba Populous Group, LLC

### NEW ORLEANS ERNEST N. MORIAL CONVENTION CENTER CONTRACT AUTHORIZATION

1	Contract Number & Type of Contract:	C-1583 Professional Service	
2	Contract Title:	Provide Executive Architect Services for the Capital Improvement Plan	
3	Contractor Information:	Populous Architects, P.C. dba Populous Group, LLC 4800 Main Street, Suite 300 Kansas City, MO 64112	
4	SEB/DBE Certification and/or Participation:	No	
5	Contract Term:	December 1, 2019 – January 31, 2024 Five (5) Years or the length of the Capital Projects	
6	Contract Amount:	\$1,984,621.00	
		Plus Additional Services will be billed at the per hour rates below:	
		Senior Principal: \$400.00	
		Principal In Charge: \$320.00	
		Project Manager: \$205.00	
		Lead project Architect: \$205.00	
7	Budget:	This project was approved as part of the 5 Year Capital Plan.	
8	Advertisement/Outreach:	<ul> <li>This project was advertised in the Advocate &amp; Times Picayune</li> <li>This project was published on the exhallnola.com web page</li> <li>Ten (10) companies reviewed bid documents for this project</li> <li>Three (3) companies submitted bids</li> <li>Populous Group, LLC provided the most advantageous proposal</li> </ul>	





# **Consent Agenda**





## Contracts

### NEW ORLEANS ERNEST N. MORIAL CONVENTION CENTER CONTRACT AUTHORIZATION

1	Contract Number & Type of Contract:	C-1370 Personal Service	
2	Contract Title:	Provide Design and Development Services for the Interactive Display	
3	Contractor Information:	Gallagher & Associates, LLC 8665 Georgia Avenue Silver Spring, MD 20910	
4	SEB/DBE Certification and/or Participation:	No	
5	Contract Term:	Month to Month September 1, 2019 – December 31, 2019	
6	Change Order Amount:	Change Order No. 5 \$11,295.00	
7	Pricing Details:	Software Update and Testing Extension of Resources	\$4,095.00 \$7,200.00
8	Budget:	The total budget for this project is \$1,600,000.00 and was approved as part of the 5 Year Capital Plan.	
9	Contract History :	<ul> <li>Contract was executed in 2017 for \$725,500.00</li> <li>Change Order No. 1 was executed in October 2018         <ul> <li>Increased Contract Cost to \$785,300.00</li> </ul> </li> <li>Change Order No. 2 was executed in June 2019         <ul> <li>Extended Contract through August 31, 2019</li> <li>Change Order No. 3 was executed in July 2019                <ul> <li>Increased Contract Cost to \$799,280.00</li> </ul> </li> </ul> </li> <li>Change Order No. 4 was executed in October 2019         <ul> <li>Extended Contract through December 31, 2019</li> </ul> </li> </ul>	

### NEW ORLEANS ERNEST N. MORIAL CONVENTION CENTER CONTRACT AUTHORIZATION – Page 1 of 2

l	Contract Number & Type of Contract:	C-1577 Public	C-1577 Public Works	
2	Contract Title:	Furnish & Install Concession Stand Renovations		
3	Contractor Information:	D.L. Daigle & Co., LLC 2233 Piedmont Street Kenner, LA 70062		
4	SEB/DBE Certification and/or Participation:	Yes		
5	Contract Term:	Contract shall be substantially complete on or before June 30, 2020		
6	Contract Amount:	\$788,500.00		
7	Pricing Details:	Concession Stand No.3	\$91,500.00	
			Concession Stand No.4	\$85,000.00
			Concession Stand No.5	\$79,700.00
			Concession Stand No.6	\$49,700.00
			Concession Stand No.7	\$59,000.00
			Concession Stand No.8	\$47,800.00
			Concession Stand No.9	\$46,300.00
			Concession Stand No.10	\$43,500.00
			Concession Stand No.11	\$51,000.00
		Concession Stand No. 13	\$235,000.00	
8	Budget:	The total budget for this project is \$550,000.00 and was approved as part of the 5 Year Capital Budget. Additional funds will be budgeted for this project in 2020.		

NEW ORLEANS ERNEST N. MORIAL CONVENTION CENTER CONTRACT AUTHORIZATION – Page 2 of 2 C-1577 Public Works		
9 Advertisement/Outreach:	<ul> <li>This project was advertised in the Advocate</li> <li>This project was published on the exhallnola.com web page</li> <li>Thirteen (13) companies reviewed bid documents for this project</li> <li>Four (4) companies submitted bids for this project</li> <li>D.L. Daigle &amp; Co., LLC submitted the lowest, responsive bid</li> </ul>	

	NEW ORLI	EANS ERNEST N. MORIAL CONVENTION	ON CENTER
1	Contract Number & Type of Contract:	C-1574 Public W	Vorks
2	Contract Title:	Furnish & Replace Chille	d Water Pumps
3	Contractor Information:	TEH Enterprise 757 Central A Jefferson, LA 7	ve.
4	SEB/DBE Certification and/or Participation:	Yes	
5	Contract Term:	Contract shall be substantially complete	on or before December 31, 2020
6	Contract Amount:	\$330,700.00	)
7	Pricing Details:	Furnish & Replace Pumps	\$269,200.00
		Laser Shaft Alignment Equipment	\$20,000.00
		Vibration Testing Equipment	\$17,500.00
		Infrared Camera	\$21,000.00
		Digital LED Stroboscope	\$3,000.00
8	Budget:	The 2019 budget for this project is \$224,600.00 and	d will also be budgeted in future years.
9	Advertisement/Outreach:	<ul> <li>This project was advertised in the Advocation</li> <li>This project was published on the exhallow</li> </ul>	

- This project was published on the exhallnola.com web page
- Sixteen (16) companies reviewed bid documents for this project
- TEH Enterprise, LLC submitted the only bid, and it was responsive

	NEW ORLE	EANS ERNEST N. MORIAL CONVENTION CENTER CONTRACT AUTHORIZATION
1	Contract Number & Type of Contract:	C-1562 Public Works
2	Contract Title:	Remove and Replace Concrete in Parking Lots
3	Contractor Information:	FMF Group LLC 650 Poydras Street Suite 1400 New Orleans, LA 70130
4	SEB/DBE Certification and/or Participation:	Yes
5	Contract Term:	Contract shall be substantially complete on or before December 31, 2019.
6	Change Order Amount:	Change Order No. 1 \$37,457.07
7	Change Order Details:	Extends the length of the driveway between lots F and G.
8	Budget:	The total budget for this project is \$150,000.00 and was approved as part of the 5 Year Capital Plan.
9	Contract History :	<ul> <li>This project was publicly bid in September 2019</li> <li>Contract awarded in September 2019 for \$74,349.04</li> </ul>





## Resolutions



#### RESOLUTION

Resolution No: **2019.11** 

## RESOLUTION AMENDING RESOLUTION NO. 2018.10, APPROVING EXECUTIVE VICE PRESIDENT TO EXECUTE CONTRACTS FOR THE LINEAR PARK PROJECT

WHEREAS, the Board of Commissioners of the Ernest N. Morial New Orleans Exhibition Hall Authority ("Board") adopted Resolution No. 2018.10 on September 28, 2018, authorizing Executive Vice President Michael J. Sawaya to execute contracts for the Linear Park Project; and

WHEREAS, the Board desires to amend Resolution No. 2018.10, while keeping its provisions in full force and effect;

BE IT RESOLVED, that at the \_\_\_\_\_\_ regular meeting of the Board of Commissioners of the Ernest N. Morial New Orleans Exhibition Hall Authority, <u>Commissioner</u> \_\_\_\_\_\_ moved that Resolution No. 2018.10 be amended to replace the word "ratified" on line four (4) of the body of the resolution with the word "presented," such that the resolution now reads in its entirety as follows:

BE IT RESOLVED at the September 28, 2018 regular meeting of the Board of Commissioners of the Ernest N. Morial Exhibition Hall Authority, <u>Commissioner Guidry</u> moved that Michael J. Sawaya, Executive Vice President, be authorized to execute contracts or invoices up to \$250,000 related to the Linear Park Project. A report of such contracts will be presented at a subsequent Board meeting.





# Finance & Audit Committee





# 2020 Budget Report



To: Finance and Audit Committee; Executive Leadership Team

From: Alita Caparotta

Date: November 13, 2019

RE: 2020 Budget Message



Attached please find the 2020 budget documents for your review. Staff will discuss these documents at the November 13, 2019 Finance & Audit Committee meeting. After Committee review, staff will present the budgets at the November 20, 2019 board meeting so that funding will be available for the start of 2020. Below please find the high level accomplishments that we are planning for 2020:

The projected 2020 Event load is on par with recent performance:

- 120 events
- Almost 900,000 attendees
- Building Occupancy of 56%

Operating Revenues are within recent years:

- User fees are similar to 2018 & 2019 figures
- Food & Beverage revenues are down compared to history due to the 2020 event mix
- Additional operating revenues are similar to recent history

Operating Expenses encompass several new and ongoing initiatives for 2020:

- Salaries & Wages reflect a total of 397 FT positions in 2020; part time labor reduced.
- Payroll Taxes & Employee Benefits includes new insurance, retirement and paid time off (PTO) offerings to eligible Part Time employees.
- General & Administrative:
  - Major IT upgrades include Office 365, Windows 10 and Adobe Acrobat as well as upgrading hardware to incorporate mobile solutions
  - o Begin the multiyear process to become Homeland Security Safety Act Certified
  - New Program to lease uniforms
- Sales and Marketing:
  - $\circ$  2020 is the final year of the British Airways Agreement
  - First full year of the Small Business Program Department with plans for program development and community outreach
  - Continued work on marketing the building to clients and the local community
- Facility Maintenance & Equipment:
  - Uniform office furniture program being launched
  - Under the direction of the new VP of Operations, the newly created role, Director of Facility Management, will focus on a continuous cycle of repairs and maintenance of aged equipment

- Utilities:
  - Energy savings initiatives to reduce electrical consumption
  - New Director of Sustainability & Corporate Responsibility will be identifying additional initiatives to improve efficiencies
- Event & Trade Show:
  - o Continued management and promotion of Nola Christmas Fest
  - Continued management and promotion of Farm To Table
  - Continued management and promotion of ResCon in the first of a multi-year partnership with the National Governors Association
  - o Increased Safety presence when Linear Park opens in late 2020

Non-Operating Revenues and Expenses reflect our contributions and participation in the Greater New Orleans metropolitan area:

- Tax Revenues are projected at levels similar to recent history
- Interest Expenses reflect the continued payoff of debt
- Distribution to Government Agencies incorporate:
  - Continued support of Public Safety in the French Quarter
  - Continued support of the Low Barrier Homeless Shelter
  - Continued support of the Sewerage & Water Board

Annual Capital Program work continues as part of the 5-Year Capital Expenditures Program and includes essential projects:

- Upgrade equipment
  - New aluminum tables
  - Electric Carts for staff use
  - Power Washers for Linear Park & Transportation Center
  - Additional Holiday lighting display to incorporate Linear Park
- IT hardware & software updates
  - Upgrade servers
  - Upgrade Fire Alarm Software
  - New Human Resources Management Software
- Repair & Remodel our infrastructure
  - Chiller Repairs
  - Updated & Improved Lighting
  - Concession Stand Renovations
  - UPS Store Renovation

Funding for 2020 initiatives will come from Operating and Non-Operating Revenues. Ultimately, we are projecting **a net increase to assets of \$18.7MM** by the conclusion of 2020. These revenues will be applied to the \$557 million capital program.

If you have any questions, please feel free to contact me at <u>acaparotta@mccno.com</u> or 504-582-3022. Thank you for your time.



#### Ernest N. Morial New Orleans Exhibition Hall Authority 2020 Budget Summary

# Events # Attendees Occupancy		139 956,430 57.8% 2018 Actuals		121 884,086 56.5% 2019 Forecast		120 898,437 56.5% 2020 Budget	2020 Budget vs. % Variance		-1 14,351 0.0% 9 Forecast \$ Variance
REVENUES		retuals		rorecast		Duuget	/o variance		φ variance
Operating Revenues:									
User Fees	\$	26,411,065	\$	26,420,492	\$	27,884,915	5.5%	¢	1,464,423
Food Service	ф \$	9,561,231	\$	7,536,692	\$	6,569,014	-12.8%		(967,678)
UPS Store	\$	326,280	\$	344,756	\$	299,800	-12.8%		,
	.» Տ	<i>,</i>	.թ \$	,	Տ	,			(44,956)
Other Rentals		150,661		213,132		165,044	-22.6%		(48,088)
Other Misc.	\$ \$	56,283	\$ \$	43,069	\$ \$	50,000	16.1%		6,931
TOTAL Operating Revenues	\$	36,505,520	\$	34,558,141	\$	34,968,773	1.2%	\$	410,632
EXPENSES									
<u>Operating Expenses:</u>	ф.	22 001 512	٩	24 664 765	٩	26 455 222	=	<i>•</i>	
Salaries & Wages	\$	22,901,712	\$	24,664,765	\$	26,457,322	7.3%		1,792,557
Payroll Taxes & Employee Benefits	\$	5,210,057	\$	5,371,644	\$	6,226,103	15.9%		854,459
General & Administrative	\$	4,948,129	\$	5,055,060	\$	6,475,239	28.1%		1,420,179
Sales & Marketing	\$	2,042,826	\$	1,972,518	\$	2,532,115	28.4%		559,597
Facility Maint & Equipment	\$	6,535,725	\$	5,933,790	\$	6,659,560	12.2%		725,770
Utilities	\$	5,502,252	\$	4,965,614	\$	5,034,784	1.4%	\$	69,170
Event & Trade Show Services	\$	4,345,361	\$	3,637,179	\$	3,803,847	4.6%	\$	166,667
TOTAL Operating Expenses	\$	51,486,061	\$	51,600,570	\$	57,188,969	10.8%	\$	5,588,399
Income/Loss from Operations	\$	(14,980,541)	\$	(17,042,428)	\$	(22,220,195)	159.7%	\$	(27,217,831)
Non Capital Projects	\$	4,442,789	\$	4,917,212	\$	1,316,862	-73.2%	\$	(3,600,350)
Depreciation	\$	16,851,264	\$	16,446,386	\$	16,641,069	1.2%		194,683
	Ŧ		+		-		112/0	Ψ	171,000
Income/(Loss) before non operating revenues									
(expenses) and capital contributions	\$	(36,274,594)	\$	(38,406,027)	\$	(40,178,127)	4.6%	\$	(1,772,100)
(expenses) and capital contributions	Ψ	(30,271,371)	Ψ	(30,100,027)	Ψ	(10,170,127)	4.070	Ψ	(1,772,100)
NON-OPERATING REVENUE/(EXPENSE)									
Tax Revenues	\$	65,988,353	\$	65,258,916	\$	66,400,000	1.7%	\$	1,141,084
Investment Income	\$	4,148,933	\$	5,763,389	\$	3,897,231	-32.4%		(1,866,157)
Interest Expense	\$	(3,042,853)	\$	(2,646,139)	\$	(2,169,529)		-	476,610
Dist to Government Agencies	\$	(23,687,210)	\$	(2,040,137) (6,595,473)	\$	(9,250,000)	40.2%		· · · · · ·
Dist to Government Agencies	φ	(23,087,210)	φ	(0,393,473)	φ	(9,250,000)	40.2%	φ	(2,654,527)
TOTAL NON-OPERATING REVENUE/(EXP)	\$	43,407,222	\$	61,780,693	\$	58,877,702	-4.7%	\$	(2,902,990)
101AL NON-OFERALING REVENUE/(EAF)	jΨ	10,707,222	Ψ	01,700,075	Ψ	20,077,702	-4./ 70	Ψ	(2,702,770)
CHANCE IN NET BOSTION	\$	7,132,628	\$	23,374,666	\$	18,699,576	20.00/	¢	(4,675,090)
CHANGE IN NET POSITION	φ	7,132,020	Φ	23,374,000	ቅ	10,099,570	-20.0%	φ	(4,073,090)
Gain/Loss on Disposal of Assets	\$	-	\$	3,872		TBD			



#### Ernest N. Morial New Orleans Exhibition Hall Authority 2020 Debt Service Budget

	2018 Actuals		2019 Forecast	2020 Budget	
Non-operating Revenue (Expenses)					
3% Hotel/Motel Tax less fees	\$	36,466,728	\$ 36,670,929	\$	36,500,000
Hotel Occ/F&B Tax less fees	\$	21,820,190	\$ 22,610,380	\$	22,700,000
Serv Cont & Tour Tax less fees	\$	2,580,554	\$ 2,803,030	\$	2,750,000
State Appropriation	\$	2,000,000	\$ 2,000,000	\$	2,000,000
RTA Tax	\$	3,120,882	\$ 2,575,000	\$	2,450,000
Tax Revenues	\$	65,988,354	\$ 66,659,339	\$	66,400,000
Investment Income/(Expense)					
Interest on Debt Service	\$	551,052	\$ 532,083	\$	532,512
Debt Service Fees	\$	(4,440)	\$ (5,000)	\$	(4,500)
Investment Income	\$	546,612	\$ 527,083	\$	528,012
Debt Service					
Interest Expense	\$	(3,038,413)	\$ (2,641,139)	\$	(2,165,129)
Principal Expense	\$	(8,495,000)	\$ (9,800,000)	\$	(10,245,000)
Total Debt Service	\$	(11,533,413)	\$ (12,441,139)	\$	(12,410,129)
Total Non-Operating Revenue (Expense)	\$	55,001,553	\$ 54,745,283	\$	54,517,883



#### Ernest N. Morial New Orleans Exhibition Hall Authority 5 Year Capital Plan

5 Year Capital Plan	Expected 2020 Projects		5 Year Capital Budget	2020 Budget
Projects Under Construction				
	Linear Park			
	Morial Memorial			
		TOTAL	\$66,000,000	\$35,000,000
Projects Ready To Bid				
	Restrooms			
	I-Coves			
		TOTAL	\$17,000,000	\$12,500,000
Major Improvements				
	First Floor Public Area Renovations			
	Hall G Entrance (Multi-Modal Lobby)			
	Henderson Entrance			
	Meeting Rooms & Prefunction Areas			
		TOTAL	\$240,000,000	\$9,400,000
Hotel Related				
	Parking Garage			
	Bridge To Hotel			
		TOTAL	\$37,000,000	\$2,000,000
Building Infrastructure Improve				
	Digital Directional Signage			
	Exhibit Hall Lighting Retrofit			
	Roof Replacement			
	IT Upgrades			
	Annual Capital Projects			
		TOTAL	\$140,000,000	\$25,300,000
Potential Projects - Not Funded	1			
	Capital Contingency		\$31,000,000	
Site Improvements			\$26,000,000	\$2,000,000
			\$557,000,000	\$86,200,000





# **Financial Reports**



#### ERNEST N. MORIAL NEW ORLEANS EXHIBITION HALL AUTHORITY STATEMENT OF NET POSITION SEPTEMBER, 2019 and 2018

	ASSETS AND DEFERRED OUTFLOWS OF RESOURCES	2019	2018
1	Current assets:		
2	Cash	\$ 37,960,524	\$ 148,643,828
3	Investments	99,648,078	6,595,262
4	Accounts receivable, net	2,488,079	2,353,116
5	Interest receivable	456,588	179,215
6	Prepaid expenses and other assets	1,353,993	1,048,455
7	Total current assets	141,907,262	158,819,876
8	Designated and restricted assets:		
9	Cash, designated by Board for future specified use	46,300,000	46,300,000
10	Cash, restricted primarily for construction and debt service	5,469,266	5,460,648
11	Cash, restricted to satisfy Cooperative Endeavor Agreements	33,311,935	34,310,677
12	Investments, designated by Board for future specified use	40,995,405	40,995,405
13	Investments, restricted primarily for debt services	17,402,982	16,810,059
14	Interest Receivable	78,594	77,612
15	Taxes receivable	9,669,372	8,442,817
16	Total designated and restricted assets	153,227,554	152,397,218
17	Property, buildings and equipment, net	356,527,541	344,093,319
18	Total assets	\$ 651,662,357	\$ 655,310,413
19	Deferred outflows of resources		
20	Unamortized loss on bond refinancing	1,527,958	1,790,390
21	Total assets and deferred outflows of resources	\$ 653,190,315	\$ 657,100,802
22	LIABILITIES AND NET POSITION		
23	Current liabilities (payable from current assets):		
24	Accounts payable	\$ 5,220,601	\$ 3,742,747
25	Other payables	2,188,025	904,100
26	Unearned revenue	4,694,376	4,544,606
27	Compensated absences, current portion	565,450	515,977
28	Total unrestricted current liabilities	12,668,452	9,707,430
29	Current liabilities (payable from restricted assets):		
30	Other Liabilities	1,723,279	3,617,486
31	Current portion of accrued bond interest	699,816	789,556
32	Current portion of bonds payable and other long term liabilities	10,245,000	9,800,000
33	Total restricted current liabilities	12,668,095	14,207,042
34	Total current liabilities	25,336,547	23,914,472
35	Long-term liabilities:		
33 36	Compensated absences, less current portion	378,050	357,958
30 37	Bonds payable and other long term liabilities, less current portion, net	67,838,131	79,296,847
38	Unearned revenue, less current portion	1,192,555	1,257,870
39	Total long-term liabilities	69,408,736	80,912,675
40	Total liabilities	94,745,283	104,827,147
41	Net position:		
42	Invested in capital assets, net of related debt	279,972,368	256,786,862
42 43	Restricted primarily for debt service, construction, and CEA	63,509,054	60,694,771
43 44	Unrestricted	214,963,610	234,792,022
45	Total net position	558,445,032	552,273,655
46	Total liabilities and net position	\$ 653,190,315	\$ 657,100,802
-10	roun nuonnees una ner position	φ 055,170,515	φ 057,100,002



#### ERNEST N. MORIAL NEW ORLEANS EXHIBITION HALL AUTHORITY STATEMENT OF REVENUES, EXPENSES AND CHANGES IN NET POSITION FOR THE PERIOD ENDING SEPTEMBER 2019 AND SEPTEMBER 2018

	2019 A	CTUALS		2018 - AUDITED	2018 - AUDITED		19 ANNUAL BUDGET		8/31/2019
			Prior	Prior Perc		Annual	Remaining	Percent	Prior Month YTD
	Month to Date	Year to Date	Year to Date	Variance	Variance	Budget	Budget	Variance	
1 Operating revenues:									
2 User fees	\$ 1,741,410	\$ 18,813,024	\$ 19,232,284		-2.18%	\$ 24,779,165	\$ 5,966,141	24.08%	\$ 17,071,614
3 Food Service Commissions and Fees	729,943	6,116,637	5,323,239	793,398	14.90%	7,087,341	970,704	13.70%	\$ 5,386,694
4 Other:				-					-
5 The UPS Store	17,543	211,165	256,52		-17.68%	359,180	148,015	41.21%	193,623
6 Rental	2,730	159,140	142,690		11.53%	152,345	(6,795)	-4.46%	156,411
7 Miscellaneous	4,188	43,572	34,172	9,400	27.51%	11,000	(32,572)	-296.11%	39,384
8 Total operating revenues	2,495,814	25,343,538	24,988,900	354,632	1.42%	32,389,031	7,045,493	21.75%	22,847,726
9 Operating expenses:									-
10 General and administrative	657,436	6,281,754	5,761,202		-9.04%	8,879,489	2,597,735	29.26%	5,624,318
11 Sales and marketing	275,323	1,957,092	1,864,673	(92,419)	-4.96%	3,192,157	1,235,065	38.69%	1,681,768
12 CVB	8,600	305,471	348,769	43,298	12.41%	560,548	255,077	45.50%	296,871
13 Event services	162,001	1,431,545	1,375,282		-4.09%	2,599,259	1,167,714	44.92%	1,269,544
14 Food services	60,232	525,374	577,137		8.97%	774,750	249,376	32.19%	465,142
15 Building operations	1,917,899	17,684,385	18,216,655		2.92%	25,003,033	7,318,648	29.27%	15,766,486
16 Public safety	498,292	3,907,251	4,013,614		2.65%	5,838,136	1,930,885	33.07%	3,408,960
17 Production services	214,976	2,020,585	1,888,768		-6.98%	2,739,205	718,620	26.23%	1,805,609
18 Technology services	463,419	2,969,216	2,696,185		-10.13%	4,342,325	1,373,109	31.62%	2,505,797
19   The UPS Store	22,947	244,855	258,078	13,223	5.12%	381,499	136,644	35.82%	221,908
20 Total operating expenses	4,281,125	37,327,528	37,000,364	(327,163)	-0.88%	54,310,401	16,982,873	31.27%	33,046,403
21 Income (Loss) from operations before depreciation	(1.505.011)	(11.002.000)	(10.011.45)	27.460	0.000	(21.021.270)	(0.027.200)	15.000	-
and non-capital, one-time projects	(1,785,311)	(11,983,990)	(12,011,458		0.23%	(21,921,370)	(9,937,380)	45.33%	(10,198,677
22 Non-capital, one-time projects	26,816	1,943,735	870,730		-123.23%	4,360,447	2,416,712	55.42%	1,916,920
23 Non-capital, development expenses	33,589	319,106	1,684,125		0.00%	-	(319,106)	0.00%	285,517
24 (Gain)/Loss on disposal of assets	-	5,323		- (5,323)	0.00%	-	(5,323)	0.00%	5,323
25 Depreciation	1,399,848	12,591,894	12,443,605	6 (148,289)	-1.19%	16,100,903	3,509,009	21.79%	11,192,046
26 Income (Loss) before nonoperating			(27 000 01)		0.61.67		(15 500 (50)		-
revenues (expenses) and capital contributions	(3,245,564)	(26,844,048)	(27,009,919	0) 165,871	0.61%	(42,382,720)	(15,538,672)	36.66%	(23,598,483
27 Nonoperating revenues (expenses):									-
<b>28</b> Tax revenues	4,515,894	45,716,055	46,021,01	( / /	-0.66%	67,375,000	21,658,945	32.15%	41,200,161
<b>29</b> Investment income/(expenses)	267,947	5,299,582	2,749,090		92.78%	3,883,672	(1,415,910)	-36.46%	5,031,635
30 Interest expense	(200,651)	(2,039,184)	(2,328,773		12.44%	(2,646,140)	(606,956)	22.94%	(1,838,533
31 Distribution to government agencies	(1,541,469)	(23,948,098)	(20,285,859		0.00%	(10,250,000)	13,698,098	-133.64%	(22,406,630)
32 Total nonoperating revenues (expenses)	3,041,721	25,028,355	26,155,474		-4.31%	58,362,532	33,334,177	57.12%	21,986,633
33 Increase (Decrease) in net position	\$ (203,843)	\$ (1,815,693)	\$ (854,445	5) \$ (961,248)	112.50%	\$ 15,979,812	\$ 17,795,505	111.36%	\$ (1,611,850
<ul><li>34 Net position:</li><li>35 Balance, beginning of year</li></ul>		560,260,725	553,128,100	)		560,260,725			- 560,260,725
						, ,	\$ 17,795,505		
36 Balance, end of year		\$ 558,445,032	\$ 552,273,655	5 \$ (961,248)		\$ 576,240,537	\$ 17,795,505		\$ 558,648,875



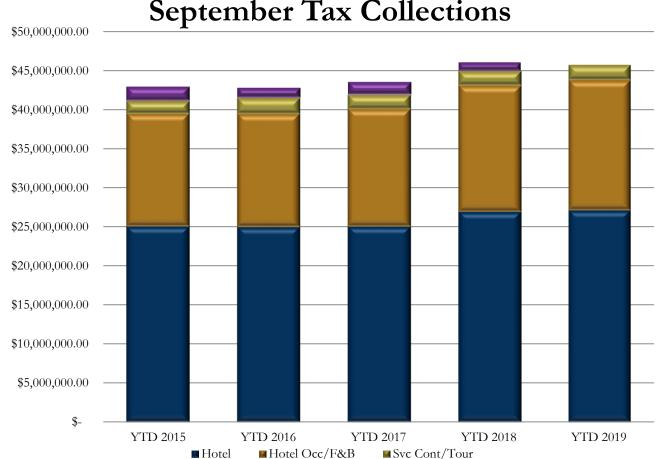
#### ERNEST N. MORIAL NEW ORLEANS EXHIBITION HALL AUTHORITY STATEMENT OF CASH FLOWS FOR THE PERIODS ENDING SEPTEMBER 2019 AND SEPTEMBER 2018

			2019		2018
1	Cash flows from operating activities:				
2	Cash received from user fees	\$	19,443,255	\$	20,751,663
3	Cash received from other sources		7,643,182		7,007,322
4	Cash paid to employees and for related expenses		(21,464,457)		(21,297,696)
5	Cash paid to suppliers		(19,836,398)		(19,689,101)
6	Net cash provided by (used in) operating activities		(14,214,418)		(13,227,812)
7	Cash flows from noncapital financing activities:				
8	Cash received from taxes		49,204,346		52,482,014
9	Distributions to Government Agencies		(24,796,857)		(17,685,815)
10	Net cash provided by noncapital financing activities		24,407,489		34,796,199
11	Cash flows from capital and related financing activities:				
12	Acquisition and construction of capital assets		(22,680,932)		(10,861,755)
13	Repayment of bonds and long term liabilities		(9,800,000)		(8,495,000)
14	Interest paid		(3,789,850)		(4,158,800)
15	Net cash used in capital and related financing activities		(36,270,782)		(23,515,555)
16	Cash flows from investing activities:				
17	Purchases of investment securities		(331,738,124)		(66,104,047)
18	Investment sales and maturities		239,866,908		88,571,338
19	Interest payments received		3,703,701		2,730,895
20	Net cash provided by (used in) investing activities		(88,167,515)		25,198,186
21	Net increase (decrease) in cash and cash equivalents		(114,245,226)		23,251,018
22	Cash and cash equivalents at beginning of year		237,286,951		211,464,135
23	Cash and cash equivalents at month end	\$	123,041,725	\$	234,715,153
24 25	Reconciliation of loss from operations to net Cash used in operating activities:	¢	(26, 844, 048)	¢	(27,000,010)
26 27 28	Loss from operations Adjustments to reconcile loss from operations to net Cash used in operating activities:	\$	(26,844,048)	\$	(27,009,919)
29	Depreciation		12,591,894		12,443,605
30	Increase and decrease in:				
31	Accounts receivable		752,574		1,411,082
32	Prepaid and other assets		(594,965)		(497,453)
33	Accounts payable and accrued expenses		(1,110,198)		(934,124)
34	Unearned revenue		990,325		1,358,997
35	Net cash used in operating activities	\$	(14,214,418)	\$	(13,227,812)
36	Reconciliation to Statements of Net Position				
37	Cash - current assets	\$	37,960,524	\$	148,643,828
38	Cash, designated by Board for future specified use		46,300,000		46,300,000
39	Cash, restricted primarily for construction and debt service		5,469,266		5,460,648
40	Cash, restricted to satisfy Cooperative Endeavor Agreements		33,311,935		34,310,677
41	Total cash	\$	123,041,725	\$	234,715,153



### **Authority Tax Collections** 2015 - 2019





### September Tax Collections

Annual Budget = \$67,375,000.00

### **September Hotel Statistics**



2018YTD Rev/Par = \$134.04; 2019 YTD Rev/Par = \$133.47



### **Cooperative Endeavor Agreements**



#### ERNEST N. MORIAL NEW ORLEANS EXHIBITION HALL AUTHORITY COOPERATIVE ENDEAVOR AGREEMENTS SEPTEMBER 2019

				Execution Of	
CITY OF NEW ORLEANS	Contract	2019 Amount	Cummulative	Current	Expiration Of Current
	Amount	Expended	Expended	Contract	Contract
Public Safety French Quarter	5,000,000.00	-	3,000,000.00	1/1/2016	12/31/2020
Convention Center Boulevard Traffic	23,050,000.00	1,105,720.76	7,041,027.48	10/26/2016	10/25/2026
Reconfiguration (includes Spanish Plaza)	25,050,000.00	1,105,720.70	7,041,027.40	10/20/2010	10/23/2020
Public Safety and Homeland Security Enhancements	23,000,000.00	1,589,628.92	16,682,508.07	1/1/2019	12/31/2019
Low Barrier Shelter	1,250,000.00	250,000.00	500,000.00	12/19/2017	12/31/2022
Sewerage & Water Board	28,000,000.00	20,000,000.00	20,000,000.00	8/31/2019	when \$28,000,000 is paid
Total: City of New Orleans	80,300,000.00	22,945,349.68	47,223,535.55		

				Execution Of	
<b>OTHER COMMUNITY ENDEAVORS</b>	Contract	2019 Amount	Cummulative	Current	Expiration Of Current
	Amount	Expended	Expended	Contract	Contract
You're in Good Company	338,502.00	163,696.72	163,696.72	1/1/2019	12/31/2019
British Airways	2,250,000.00	562,500.00	1,687,500.00	6/28/2017	6/28/2020
Development of Govenor Nicholls/Esplanade	9,000,000.00	1,000,000.00	9,000,000.00	11/22/2017	none stated
Wharves & Riparian Land	9,000,000.00	1,000,000.00	9,000,000.00	11/22/201/	none stated
Total Other Community Endomore	11 500 500 00	1 726 106 72	10 951 106 72		

Total: Other Community Endeavors 11,588,502.00 1,726,196.72 10,851,196.72

Total CEAs 91,888,502.00 24,671,546.40 58,074,732.27



Ernest N. Morial New Orleans Exhibition Hall Authority 5 Year Capital Plan September 30, 2019



<u>5 Year Capital Plan</u>		Durdanat	0		R	Remainder to	Act	tual Payments
		<u>Budget</u>	Costs Obligated <sup>1</sup>			<b>Obligate</b>		to Date <sup>2</sup>
Exhibit Hall Lighting Retrofit	\$	8,000,000	\$	385,000	\$	7,615,000	\$	67,500
Signage	\$	11,000,000	\$	1,330,068	\$	9,669,933	\$	1,097,861
Meeting Rooms	\$	175,000,000	\$	507,267	\$	174,492,733	\$	483,277
Roof Phases 1-3 / Skylights	\$	40,300,000	\$	19,249	\$	40,280,751	\$	19,249
Restroom Improvements	\$	15,000,000	\$	989,000	\$	14,011,000	\$	682,428
Morial Memorial	\$	1,600,000	\$	1,392,701	\$	207,299	\$	1,349,347
Annual Capital Program	\$	33,100,000	\$	5,917,699	\$	27,182,301	\$	3,010,600
Linear Park	\$	79,000,000	\$	60,209,090	\$	18,790,910	\$	34,202,735
Site Development	\$	25,000,000	\$	3,015,533	\$	21,984,467	\$	2,939,469
Public Area Modification	\$	62,000,000	\$	149,350	\$	61,850,650	\$	124,333
Hotel Incentives	\$	67,000,000	\$	914,797	\$	66,085,203	\$	872,974
IT- Upgrade	\$	10,000,000	\$	53,006	\$	9,946,994	\$	53,006
Vertical Transport	\$	10,000,000	\$	57,712	\$	9,942,288	\$	57,712
Henderson Entrance	\$	20,000,000	\$	10,596	\$	19,989,404	\$	10,596
	\$	557,000,000	\$	74,951,068	\$	482,048,932	\$	44,971,088



## Contract Ratification: Resolution 2018.10



#### NEW ORLEANS ERNEST N. MORIAL CONVENTION CENTER CONTRACT REPORTING

#### Linear Park Contracts October 2019

As per Board Resolution #2018.10, the Executive Vice President executed the following contracts or invoices up to \$250,000 related to the Linear Park Project which were included in the board approved Linear Park budget.

#### **CONTRACT DETAILS:**

CONTRACT NUMBER & VENDOR NAME	TYPE OF CONTRACT & CONTRACT DESCRIPTION	SEB/DBE CERTIFICATION AND/OR PARTICIPATION	CONTRACT AMOUNT	BUDGET AMOUNT
C-1581 National Fence Corporation 3449 Tchoupitoulas Street New Orleans, LA 70115	Personal Services Installation of Fencing	Yes	\$99,699.00	\$65,000,000.00





## **Insurance Committee**



### **Insurance Policies**

Insurance Program/Policy	Expiring – 2019	Projection – 2020
Employee Health & Benefit Insurance Program		
Medical & Reinsurance	\$2,111,804	\$2,581,685
FMLA Administration	-	\$1,950 – one time set-up fee
	-	\$1.65/\$0.06 – per employee
Telemedicine	-	\$5.45 – per employee
Vision	\$6.40 – Employee	\$6.55 – Employee
	\$11.52 – Employee + Spouse	\$13.10 – Employee + Spouse
	-	\$13.76 – Employee + Children
	\$17.92 – Family	\$19.16 – Family
Group Accident	-	\$12.56 – Employee
	-	\$20.71 – Employee + Spouse
	-	\$23.62 – Employee + Children
	-	\$31.77 – Family
PROPERTY & CASUALTY PROGRAM		
Workers Compensation	\$281,577	\$295,241
Flood Policy	\$7,111	\$7,148
Public Officials Liability	\$88,050	\$88,963
Businessowners Policy – The UPS Store	\$3,457	\$3,630





## Small & Emerging Business Committee



Ernest N. Morial New Orleans Exhibition Hall Authority Small and Emerging Business Opportunity Program November 2019 Monthly Report

**Business Opportunities:** The New Orleans Ernest N. Morial Convention Center ("MCCNO") shares projects with New Orleans Regional Black Chamber of Commerce ("NORBCC"), New Orleans Chamber of Commerce, The Hispanic Chamber of Commerce of Louisiana ("HCCL"), The Collaborative, The Port of New Orleans ("Port NOLA"), Louisiana Economic Development ("LED"), Vietnamese Initiatives in Economic Training, Good Work Network and New Orleans Business Alliance ("NOLABA"). Staff also reviews the State's Hudson Initiative Small Entrepreneurship Program and the City of New Orleans State and Local Disadvantaged Enterprise vendor lists.

#### Current Opportunities:

- Request for Qualification Provide Temporary Staffing Services
- Provide Engineering and Design Services for HVAC

#### Upcoming Opportunities:

- Furnish & Install Lobby Restroom Renovations
- Furnish & Install Social Media Stations
- Repairs to Phase 1 Cooling Tower Design
- Procurement of Riding Pallet Jacks
- Provide Chiller Preventative Maintenance Services
- Provide Background Checks Services
- Provide Legal Services Bond Counsel for Legislative Session
- Provide Fiscal Agent Services

- Provide Armored Transportation Services
- Provide Landscaping Services

#### SEB Contracts Awarded:

#### The following contracts awarded in the last 90 days:

- Remove & Replace Concrete in Parking Lots (FMF Group, LLC)
- Procurement of Janitorial Supplies (Egle', LLC)
- Procurement of Janitorial Supplies (Westbank Janitorial & Paper Supply, LLC)

#### SEB Consultant Action Status:

- SEB Consultant conducted internal staff training on the Set Aside & SEB/DBE components of the Small and Emerging Business Opportunity program
- Finalized the Small and Emerging Business Program Executive Summary
- SEB Webpage: 686 views and 20 New SEBs/DBEs registered
- SEBconnect App: 58 downloads
- Social Media: 7090 engagement in 5 post in October 2019





## Proposed 2020 Board Schedule

2020 Board Meeting Schedule Ernest N. Morial New Orleans Exhibition Hall Authority New Orleans Public Facility Management, Inc.

January 22

February 19 (Earlier due to Mardi Gras)

March 25

April 22

May 27

June 24

July 22

August 26

September 23

October 28

November 18 (Earlier due to Thanksgiving)

December 16 (Earlier due to Christmas holiday)

Regular Board Meetings will be held in the ENMNOEHA Board Room at 2 p.m.