

# **Confronting the Opioid Epidemic**

Communication (03/29/2018) from the County Attorney, requesting authorization to expend funds of up to \$25,000.00 for Special Counsel services to represent the County of Kaua'i in pursuing opioid litigation against the manufacturers and distributors of opioid pain medications, and related matters.

\* Used with permission of Napoli Shkolnik, PLLC

### The Opioid Epidemic Nationally

2015, over 300 million prescriptions were written for opioids, which is more an enough to give every American adult their own bottle of pills.<sup>1</sup>

- Hydrocodone (e.g., Vicodin)
- **Oxycodone** (e.g., OxyContin)
- **Oxymorphone** (e.g., Opana)
- Methadone (especially when prescribed for pain)

eet Sarpatwari, Michael S. Sinha, Aaron S. Kesselheim, "The Opioid Epidemic: Fixing a Broken Pharmaceutical Market", Harvard Law & Policy Review, Volume 11, Number 2 Ier, 2017): pp. 463-484

#### rallels of Opioid Sales with Opioid Treatment and Deaths

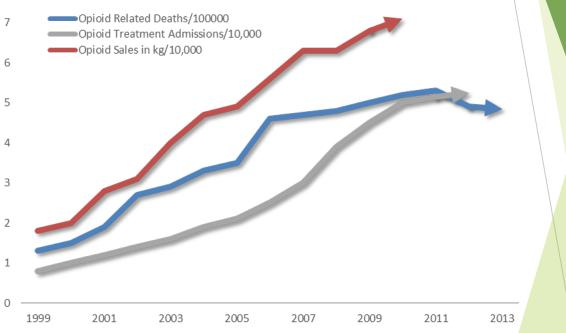
pioids have claimed 175,000 lives from 9-2013.

2013 alone, 16,235 deaths attributed to oid overdoses.

om 1999 to 2010, a 4-fold increases in opioid s paralleled a more than 4-fold increase in scription opioid overdose deaths.

enters for Disease Control and Prevention, National Center for Health Statistics. Underlying Cause of eath 1999-2015 on CDC WONDER Online Database, released December, 2016. Data are from the Multiple ause of Death Files, 1999-2015, as compiled from data provided by the 57 vital statistics jurisdictions rough the Vital Statistics Cooperative Program. Accessed at http://wonder.cdc.gov/ucd-icd10.html on Jul 6, 2017. ICD-10 Codes: X40-X44, X60-X64, X85, and Y10-Y14

pioid sales, opioid treatment admissions, and opioid-related deaths. Sources: CDC Wonder, 2015; DEA RCOS, 2015; TEDS, 2015



sts of the Opioid Epidemic

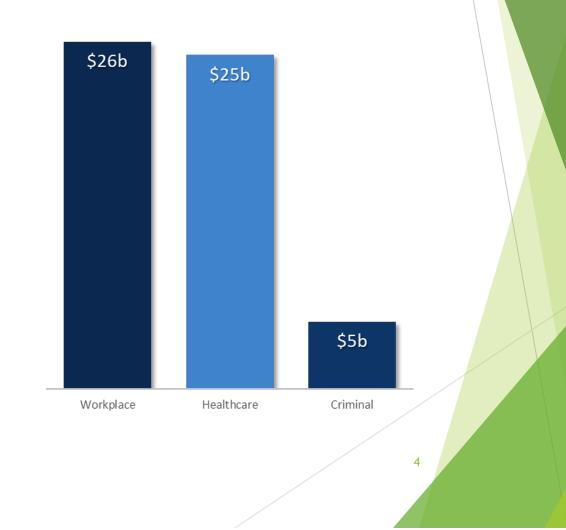
In the United States, prescription opioid abuse costs are about \$55.7 billion annually<sup>1</sup>

Of this amount:

- 46% is attributable to workplace costs (e.g., lost productivity): \$26 Billion
- 45% to healthcare costs (e.g., abuse treatment): \$25 Billion
- 9% to criminal justice costs:
   \$5 Billion

**Prescription Opioid Abuse Costs** 

in Billions



a Source: CDC, Prescription Drug Overdose data.

udies Show: Heroin Use is Tied to Prescription Opioid Abuse

- Prescription opioid abuse precedes heroin use by an average of 2 years<sup>1</sup>
- Frequent prescription opioid users are more likely to switch to heroin<sup>2</sup>
- Abuse of prescription opioids has been associated with a 40-fold increased risk of dependence on or abuse of heroin<sup>2</sup>

Fundamentally, prescription opioids and heroin are each elements of a larger epidemic of opioid-related disorders and death. Viewing them from a unified perspective is essential to improving public health. The perniciousness of this epidemic requires a multipronged interventional approach that engages all sectors of society<sup>3</sup>. (Compton, et al, 2016)

yaprasad AG, White JZ, Xu F, et al. Emerging epidemic of hepatitis C virus infections among young nonurban persons who inject drugs in the United States, 2006-2012. Clin Infect Dis. 2014;59(10): 1-1419.

es CM, Logan J, Gladden RM, Bohm MK. Vital signs: demographic and substance use trends among heroin users - United States, 2002-2013. Morbidity and Mortality Weekly Report (MMWR). Atlanta, : Centers for Disease Control and Prevention; 2015.

son M. Compton, M.D., M.P.E., Christopher M. Jones, Pharm.D., M.P.H., and Grant T. Baldwin, Ph.D., M.P.H. N Engl J Med 2016; 374:154-163 January 14, 2016DOI: 10.1056/NEJMra1508490

in 12 Doctors Being Paid by Pharmaceuticals Marketing Opioids

- 1 in 12 Doctors Being Paid by Pharmaceuticals Marketing Opioids:<sup>1</sup>
  - From 2013 to 2015 more than 375,000 non-research opioidrelated payments were made to more than 68,000 physicians, totaling more than \$46 million
- The Top 1% of Physicians Received 83% of the Payment

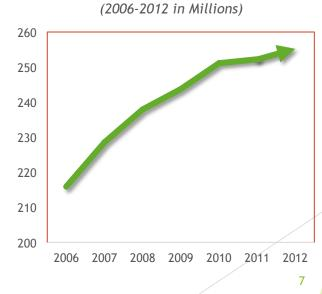
6

Family and General Practice Physicians received the most payments (almost 1 in 5)

Hadland, Maxwell S. Krieger, Brandon D. L. Marshall, "Industry Payments to Physicians for Opioid Products, 2013-2015", American Journal of Public Health 107, no. 9 (September 1, 2017): pp. 1493-1495. 5/AJPH.2017.303982 7/10

#### ver Prescription of Opioids a 'Fundamental Cause'

- Opioid prescriptions rose 104% from 2000 to 2010<sup>1</sup>
- 300 million prescriptions for opioids were written in 2015 alone
- More than one for every US adult
- Surge in prescriptions may be traced back to under treatment of chronic pain in the 1980s and 1990s Total Prescribed Opioids in the US<sup>2</sup>
- Many prominent physicians urged usage of opioids for pain - some stating that the risk of misuse and addiction was low
- 1995 Purdue Pharma received FDA approval for extended release OxyContin
- Intensive marketing and limited policing of fraudulent activity leads to 'blockbuster' success for Purdue, OxyContin and other major opioids



meet Sarpatwari, Michael S. Sinha, Aaron S. Kesselheim, "The Opioid Epidemic: Fixing a Broken

maceutical Market", Harvard Law & Policy Review, Volume 11, Number 2 (Summer, 2017): pp. 463-484.

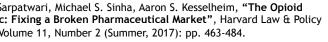
ource for all prescribing data: QuintilesIMS Transactional Data Warehouse (TDW) 2006-2016. Accessed at https://www.cdc.gov/drugoverdose/maps/rxrate-maps.html

#### he Opioid Epidemic ne OxyContin Blockbuster

Indue's success was attributable in part to low patenting ndards that enabled the company to secure and extend market lusivity for extended-release oxycodone, providing motivation its aggressive marketing.

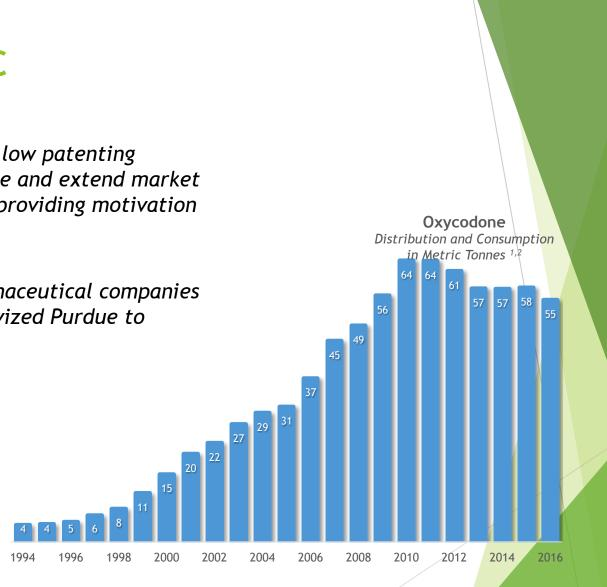
istory of tepid enforcement against pharmaceutical companies gaging in illegal marketing further incentivized Purdue to ke false claims

out the safety and effectiveness of the ug. Both practices helped drive opioid pruse and misuse, with tragic public alth consequences."\*

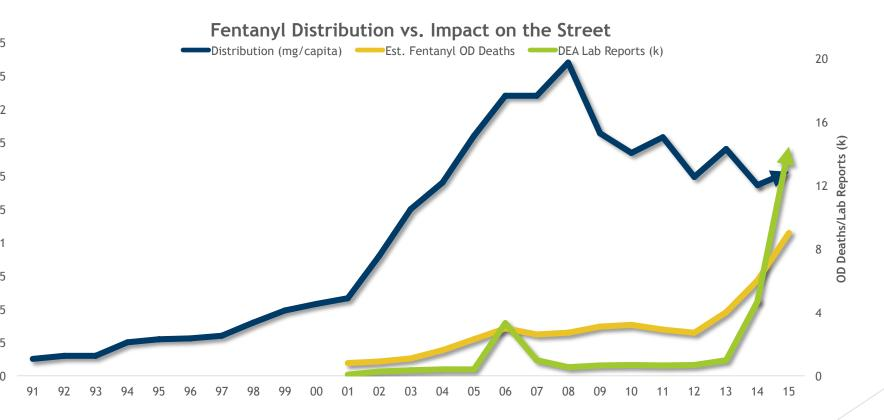


partment of Justice. Automation of Reports and Consolidated Orders System (ARCOS). Springfield, VA: US Department of Justice, Drug Enforcement Administration; 2017. at http://www.deadiversion.usdoj.gov/arcos/index.html. Accessed July 25, 2017.

ational Narcotics Control Board; World Health Organization population data By: Pain & Policy Studies Group, University of Wisconsin/WHO Collaborating Center, 2017



#### he Opioid Epidemic ntanyl & The Next Wave of the Opioid Epidemic



yl: The Next Wave of the Opioid Crisis, Hearing Before the Subcommittee on Oversight and Investigations of the Committee on Energy and Commerce, United States House of Representatives, 115<sup>th</sup> Congress;

9

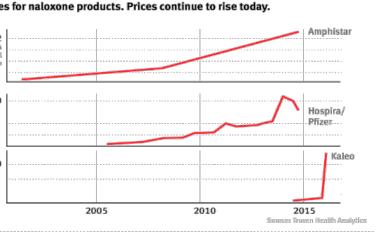
purce: US Department of Justice. Automation of Reports and Consolidated Orders System (ARCOS). Springfield, VA: US Department of Justice, Drug Enforcement Administration; 2017. purce 2: International Narcotics Control Board; World Health Organization population data By: Pain & Policy Studies Group, University of Wisconsin/WHO Collaborating Center, 2017 ug Enforcement Administration, Diversion Control Division. (2017). NFLIS Brief: Fentanyl, 2001-2015. Springfield, VA: U.S. Drug Enforcement Administration.

National Center for Health Statistics, Centers for Disease Control and Prevention

xpayers Footing the Bill - Naloxone Costs & Distribution

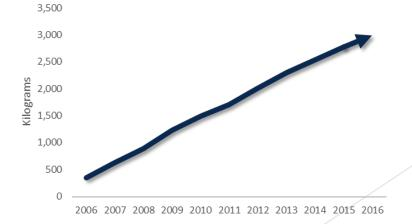
### State, County and City programs to help individuals battling opioid abuse are needed, but can also further enable the opioid epidemic

- First responders, law enforcement or others are being trained how to administer Buprenorphine/Naloxone (Narcan), the lifesaving antidote which is used to block the effects of opioids, especially in overdose
- The increasing demand Narcan has led to pharmaceutical companies drastically increasing the price
- Taxpayer funds are used to pay for Narcan, while both prices and pharmaceutical profits are sharply on the rise

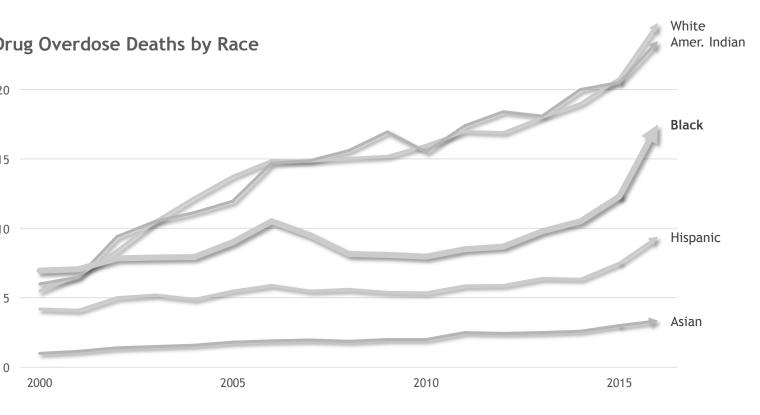


veen 2005 - 2015 pharmaceutical companies have drastically increased

Annual Narcan Distribution in kg<sup>1</sup>



atistics show that all ethic groups are a victim to this crisis, contrary the common perception that the opioid epidemic is primarily a white, ral problem.

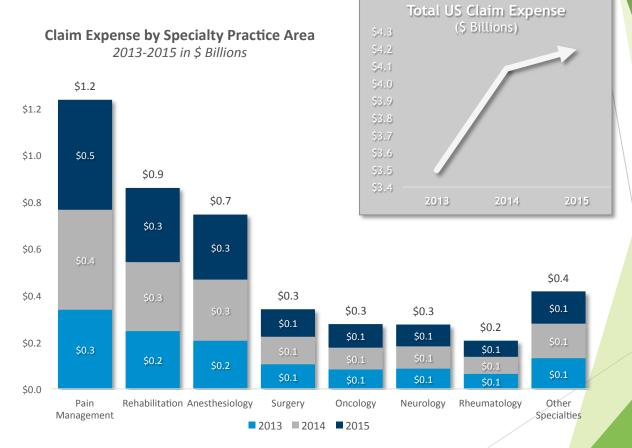


11

tps://www.nytimes.com/interactive/2017/12/22/upshot/opioid-deaths-are-spreading-rapidly-into-black-america.html ational Center for Health Statistics, Centers for Disease Control and Prevention

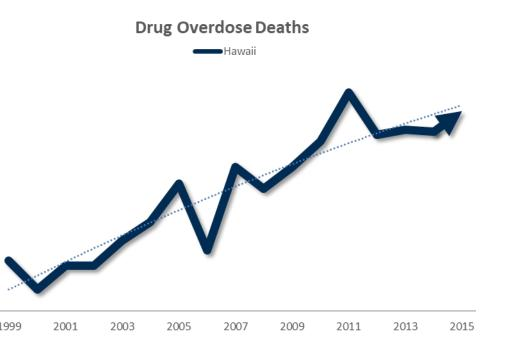
#### he Opioid Epidemic Edicare Part D Prescription Claim Costs on the Rise<sup>1</sup>

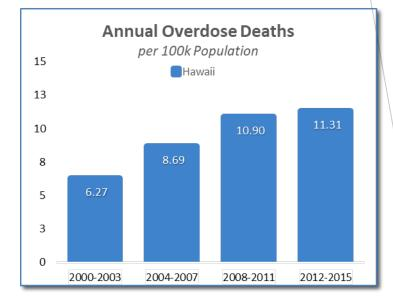




# Opioids in Hawaii

### rug Overdose Deaths in Hawaii

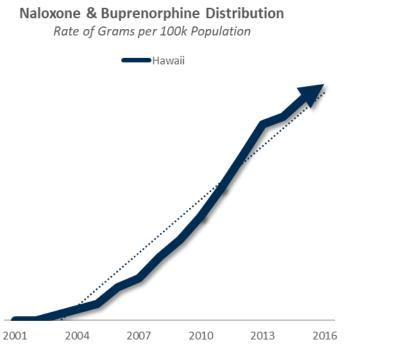


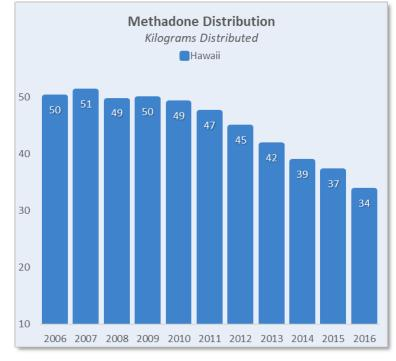


awaii overdose death rates, despite casional variation are trending gnificantly upward and increasing by early double from 1999 to 2015

\*Centers for Disease Control and Prevention, National Center for Health Statistics. Underlying Cause of Death 1999-2015 on CDC WONDER Online Database, released December, 2016. Data are from the Multiple Cause of Death Files, 1999-2015, as compiled from data provided by the 57 vital statistics jurisdictions through the Vital Statistics Cooperative Program. Accessed at http:// wonder.cdc.gov/ucd-icd10.html on Jul 26, 2017. ICD-10 Codes: X40-X44, X60-X64, X85, and Y10-Y14

### ispensed Opioids in Hawaii ethadone, Naloxone & Buprenorphine Distribution



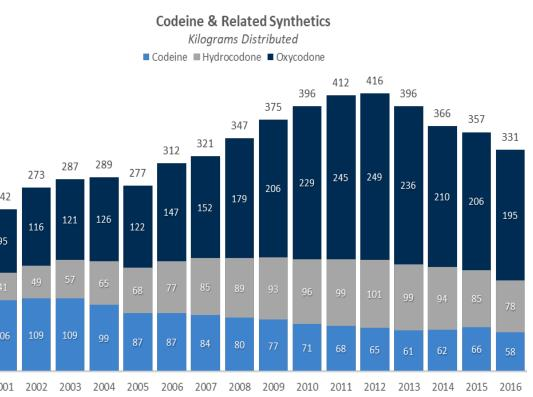


Reliance or usage of methadone has declined by more than a third since 2006

The increased distribution of Naloxone/Buprenorphine is indicative of the striking growing demand for overdose prevention as has been seen all across the nation

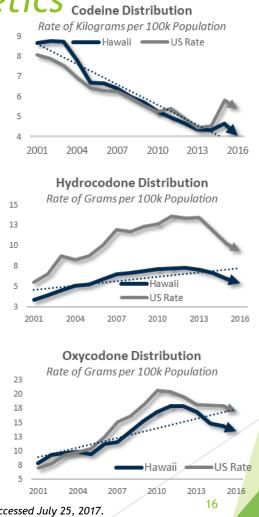
partment of Justice. Automation of Reports and Consolidated Orders System (ARCOS). Springfield, VA: US Department of Justice, Drug Enforcement istration; 2017. Available at http://www.deadiversion.usdoj.gov/arcos/index.html. Accessed July 25, 2017.

#### ispensed Opioids in Hawaii Stribution of Codeine & Related Synthetics Codeine Distribution



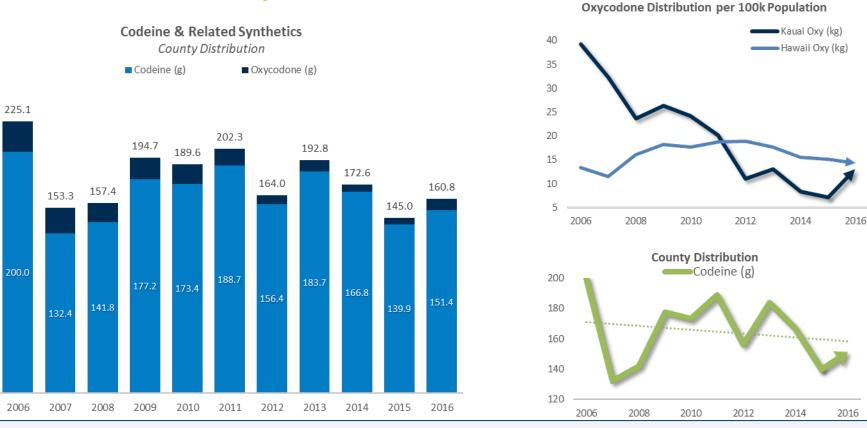
nilar to national trends, Hydrocodone and Oxycodone distribution peaked in 11/2012 in Hawaii whereas Codeine values have decreased steadily and nificantly since 2001

partment of Justice. Automation of Reports and Consolidated Orders System (ARCOS). Springfield, VA: 2007 2007 partment of Justice, Drug Enforcement Administration; 2017. Available at http://www.deadiversion.usdoj.gov/arcos/index.html. Accessed July 25, 2017.



# **Opioids in Kauai County**

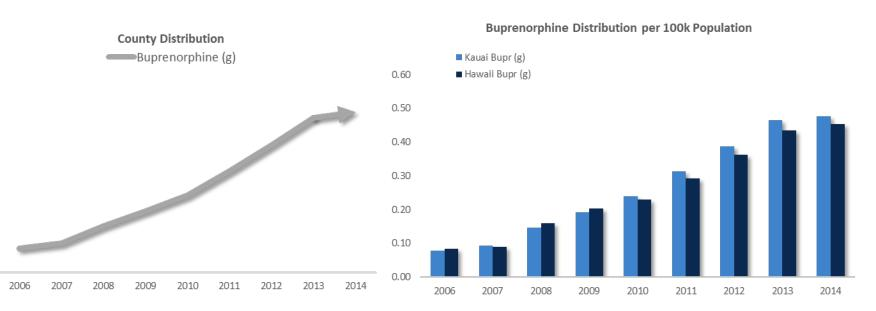
#### ispensed Opioids in Kauai County deine & Related Synthetics



#### deine and Oxycodone distribution varied over 2006-2016, with Oxycodone distribution rates starting nificantly higher than state average, and ending in 2016 at similar rate

partment of Justice. Automation of Reports and Consolidated Orders System (ARCOS). Springfield, VA: US Department of Justice, Drug Enforcement Administration; 2017. Available p://www.deadiversion.usdoj.gov/arcos/index.html. Accessed July 25, 2017. Allocations of distributions at City and County level calculated using 2010 Census population within 3-IP Codes.

# ispensed Opioids in Kauai County

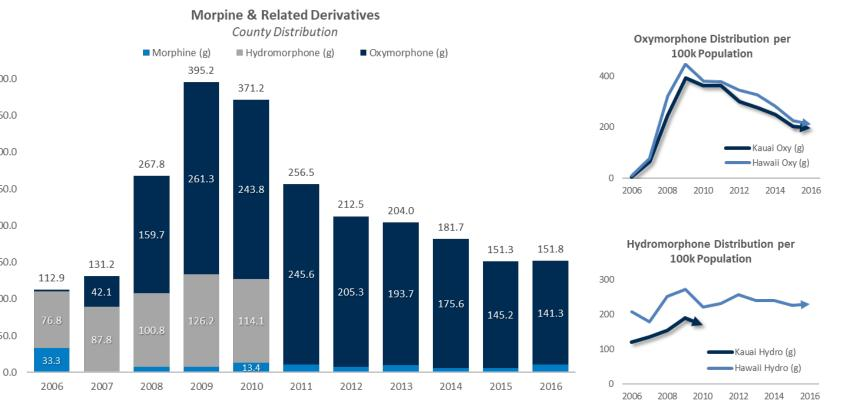


#### he increased distribution of Naloxone/Buprenorphine in Kauai ounty is consistent with the state and is indicative of the striking nd growing demand for overdose prevention

partment of Justice. Automation of Reports and Consolidated Orders System (ARCOS). Springfield, VA: US Department of Justice, Drug Enforcement Administration; 2017. ble at http://www.deadiversion.usdoj.gov/arcos/index.html. Accessed July 25, 2017. Allocations of distributions at City and County level calculated using 2010 Census ition within 3-digit ZIP Codes.

# ispensed Opioids in Kauai County

#### ymorphone Distribution



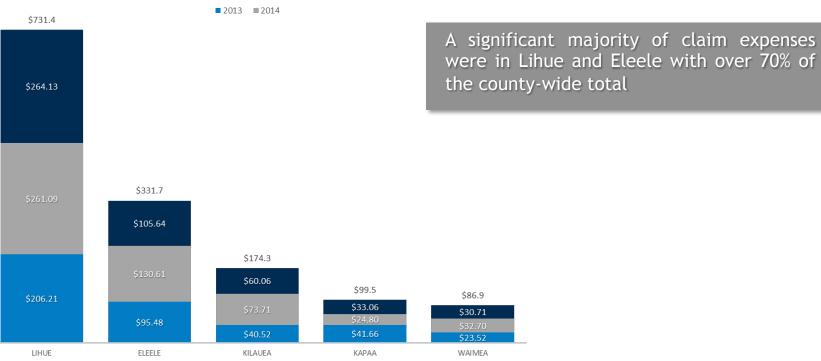
### Oxymorphone distribution trends in Kauai County have been largely similar to statewide, peaking in 2011

JS Department of Justice. Automation of Reports and Consolidated Orders System (ARCOS). Springfield, VA: US Department of Justice, Drug Enforcement Administration; 2017. Available at http://www.deadiversion.usdoj.gov/arcos/index.html. Accessed July 25, 2017. Allocations of distributions at City and County level calculated using 2010 Census 20 population within 3-digit ZIP Codes.

#### ispensed Opioids in Kauai County edicare Part D Prescription Claims by City

Medicare Part D - Prescription Claim Expense

2013-2015 by City in \$ Thousands



ource: Medicare Provider Utilization and Payment Data: Part D Prescriber Public Use File (PUF). Centers for Medicare & Medicaid Services (CMS) al Practice coded Specialties: Emergency Medicine, Family Practice, Family Medicine, General Practice, Internal Medicine, Pediatric Medicine, Physician ant

# ispensed Opioids in Kauai County

#### dicare Part D Prescription Claims by Specialty

**Claim Expense by Specialty Practice Area** 2013-2015 in \$ Millions \$1.4 \$0.5 \$1.0 \$0.3 \$0.3 \$0.1 \$0.1 \$0.0 General Practice Family Practice Internal Medicine Nurse Practitioner Other Specialist ■2013 ■2014 ■2015

ource: Medicare Provider Utilization and Payment Data: Part D Prescriber Public Use File (PUF). Centers for Medicare & Medicaid Services (CMS) al Practice coded Specialties: Emergency Medicine, Family Practice, Family Medicine, General Practice, Internal Medicine, Pediatric Medicine, Physician ant

# Why Kauai County?

#### **/hy Should Kauai County File a Lawsuit?** *Junty Cause of Action is Preferable to Waiting for the State*

We believe that <u>the effects of the opioid epidemic have been felt strongly</u> <u>at the County level</u>

Counties have experienced <u>significant financial costs that are separate and</u> <u>distinct from the State</u>

The goal of a lawsuit on behalf of the County individually would be to leave the power of accepting a settlement and distribution of any recovery to the County, <u>as opposed to giving control to the State</u>

#### 'hy Should Kauai County File a Lawsuit? evious Manufacturer or Distributor Fines evious Significant Fines

Purdue

**Purdue:** 

- \$635 M
- or OxyContin

	<ul> <li>\$634.5 Million to abuse</li> </ul>	- Fined (2007) for claiming the drug was less addictive and less subject
٥	McKesson ◇ \$150 Million -	Fined (2017) for failure to report suspicious orders of drugs
	<u>McKesson</u> \$150 M	<ul> <li>Cardinal Health</li> <li>\$44 Million - Fined (2016) for failure to report suspicious orders of drugs</li> </ul>
		<ul> <li>Cardinal Health \$44 M</li> <li>Amerisourcebergen</li> <li>\$16 Million - Fined (2016) for failure to report suspicious orders of drugs</li> <li>Amerisourcebergen \$16 M</li> </ul>

# hy Should Kauai County File a Lawsuit?

evious Manufacturer or Distributor Settlements

#### ostantial Settlements Underway

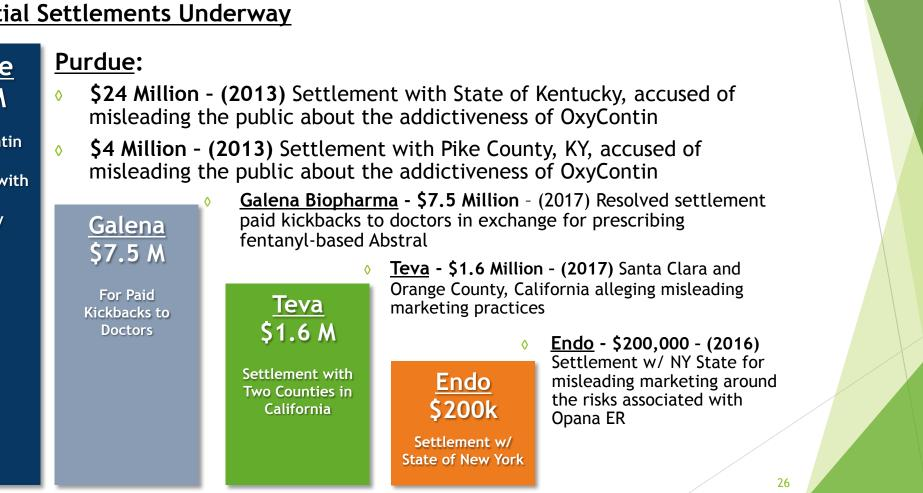
#### urdue \$24 M

<sup>•</sup> OxyContin

lement with State of Kentucky

lue Μ Contin nt with

nty, KY



### **Causes of Action**

### efendants

#### Manufacturers and marketers of prescription opioids include:

#### Purdue Pharma;

- Purdue Pharma L.P.;
- Purdue Pharma Inc.;
- Purdue Frederick Company, Inc.;

#### Teva Pharmaceuticals USA, Inc.;

Cephalon, Inc.;

#### Johnson & Johnson;

- Janssen Pharmaceuticals, Inc.;
- Janssen Pharmaceutical, Inc. n/k/a Janssen Pharmaceuticals, Inc.;
- Ortho-McNeil-Janssen Pharmaceuticals, Inc. n/k/a Janssen Pharmaceuticals, Inc.;

#### Distributors of prescription opioids include:

- \* McKesson Corporation;
- \* Cardinal Health Inc.; and
- \* Amerisource Drug Corporation

- Endo Health Solutions Inc.;
  - Endo Pharmaceuticals, Inc.;
- Insys Therapeutics
- Allergan plc f/k/a Actavis plc;
  - Actavis, Inc. f/k/a Watson Pharmaceuticals, Inc.;
  - Watson Laboratories, Inc.; and
  - Actavis LLC; and Actavis Pharma, Inc. f/k/a Watson Pharma, Inc.

### Claims

- Violations of Consumer Protection Act/Fair Business Practices
- Violations of State Controlled Substances Act
- Public Nuisance
- Negligence
- Fraud
- Unjust Enrichment



### Claims as to the Manufacturers

- Falsely and fraudulently marketing opioids pain medications as safe and non-addictive
- Failing to perform proper long term studies regarding the effects of their drugs
- Generally, creating a false perception of the safety and efficacy of opioids in the medical community

## laims as to the Distributors

- Defendants' conduct in failing to report suspicious orders as required by law
- Defendants' conduct in dispensing, supplying and/ or selling prescription opioids without adequate safeguards to prevent diversion
- Conduct proximately caused injury to the County and its citizens

## Relief Sought

- **Civil Penalties**
- Treble damages
- Compensatory damages
- Punitive damages
- Attorneys' fees and costs

# Working Together To Fight the Opioid Epidemic

