The City of New York
Executive Budget
Fiscal Year 2022

Bill de Blasio, Mayor

Mayor's Office of Management and Budget Jacques Jiha, Ph.D., Director

# Financial Plan Summary

# FISCAL YEAR 2022 EXECUTIVE BUDGET: THE RECOVERY BUDGET



# THE RECOVERY BUDGET

A RADICAL INVESTMENT IN WORKING FAMILIES TO DRIVE ECONOMIC GROWTH IN EVERY NEIGHBORHOOD

# RECOVERY BUDGET: RADICAL INVESTMENTS IN WORKING FAMILIES

**UNPRECEDENTED EQUITY INVESTMENT IN STUDENTS & SCHOOLS** 

REDEFINE SUMMER SCHOOL WITH SUMMER RISING

NEW DEAL-STYLE JOB CREATION WITH CITY CLEANUP CORPS

STOP GUN VIOLENCE WITH COMMUNITY INVESTMENTS

# **RECOVERY BUDGET: NEW INVESTMENTS TODAY**

CITYWIDE REINVENTION OF MENTAL HEALTH CRISIS RESPONSE

**FULLY UNIVERSAL FREE 3-K FOR ALL** 

**EXPAND EARLY CHILDHOOD SPECIAL EDUCATION** 

REIMAGINE PUBLIC SPACE WITH MANHATTAN GREENWAY

## **RECOVERY BUDGET: GAME CHANGERS**

#### **BIDEN-SCHUMER-PELOSI FEDERAL STIMULUS**

\$5.9B in direct local aid to be used by 2024

\$7.0B in federal education to be used by 2024

#### PROGRESSIVE STATE BUDGET

Finally! Campaign for Fiscal Equity funding ramps up to \$1.1B annually

Restoration of nearly all cuts and cost shifts

## RECOVERY BUDGET: EARLY SIGNS OF MOMENTUM

**Driven by VACCINATION CAMPAIGN + FEDERAL STIMULUS** 

JOB GROWTH: 100,000 jobs added December '20 - March '21

Largest gains: Restaurants and Hotels, Health Care

First unemployment rate decline in five months

NEW '21 FORECAST: 400,000 JOBS ADDED

4.5 MILLION TOTAL JOBS BY END OF YEAR

# RECOVERY BUDGET: VACCINATE TO JUMPSTART THE ECONOMY

**NYC VACCINE FOR ALL: MASSIVE \$700M CAMPAIGN** 

#### **OVER 6.1 MILLION TOTAL DOSES ADMINISTERED**

600 sites in NYC + Mobile Buses + Pop-Up Sites
Vaccine for All Corps in 33 Task Force Neighborhoods
7,400+ Vaccinated in Homebound Program already

#### RECOVERY BUDGET: INVEST IN OUR STUDENTS

## AN EQUITABLE RECOVERY FOR EVERY CHILD:

**Unprecedented academic + emotional investments** 

Provide the youngest learners with a quality start in life

Targeted funding for schools to support students

Technology to access 21st Century learning

## RECOVERY BUDGET: INVEST IN OUR SCHOOLS

100% Fair Student Funding: \$600M FY22

#### Universal Free 3-K For All: \$377M FY22

3K will be available for every family by September 2023

#### Intensive Academic Recovery for Every Student: \$500M FY22

• Establish baselines with assessment data, core ELA & Math instruction, tutoring, and teacher planning time

#### Increase Information Technology Support: \$155M FY22

Digital tools that support technology literacy for every student

Hold Schools Harmless on Mid-Year Adjustment: \$130M FY21

#### **RECOVERY BUDGET: CARE FOR WHOLE STUDENT**

Expansion of Restorative Justice for Social Emotional Learning at Middle and High Schools: \$12M FY22

#### Community Schools in Every District: \$10M FY22

Expand 266 to 406 community schools citywide

#### Public Schools Athletic League (PSAL) expansion: \$6M FY22

• Increase access to sports programming across the city for high school students, focusing on schools with greatest need

#### RECOVERY BUDGET: SUPPORT SPECIAL EDUCATION

**Strengthen Special Education Services: \$236M FY22** 

- Students will makeup services missed during the pandemic
- Counseling, physical and speech therapy

**Expand Early Childhood Special Education: \$22M FY22** 

#### **RECOVERY BUDGET: SUPPORT YOUNG NEW YORKERS**

# Summer Rising for up to 190,000 students this summer: \$200M in FY22

 Will include academic, recreational, and social emotional learning

# Add 5,000 CUNY Summer Youth Employment slots:

- Total 75,000 slots
- \$13M for a total investment of \$167M in FY22

# RECOVERY BUDGET: PUBLIC HEALTH CAPITAL OF THE WORLD

**Build on \$100M FY22 NYC Care Guaranteed Health Care:** 

Launch NYC Public Health Corps: \$50M FY22

Launch New Family Home Visits: \$23M FY22

- Health Services to First-Time Parents in Task Force Neighborhoods and for NYCHA residents
- Expands citywide next year

#### **RECOVERY BUDGET: MENTAL HEALTH RECOVERY**

#### MENTAL HEALTH CRISIS RESPONSE CITYWIDE

• EMS + social worker teams for urgent non-violent mental health needs: **\$112M** FY22

#### **EXPAND MOBILE TREATMENT TEAMS**

 25 new teams to bring critical mental health services directly to New Yorkers: \$23M FY22

#### RECOVERY BUDGET: MENTAL HEALTH RECOVERY

#### Thrive Neighborhood Support Network: \$2.5M FY22

Crisis prevention support by peers and community organizations

#### Launch Communities Thrive: \$2M FY22

Connect underserved New Yorkers with tele-mental health services

#### Behavioral Health Academy: \$1M FY22

• Train and support community mental health providers in areas hardest by the pandemic

## RECOVERY BUDGET: CARING FOR SENIORS

# Launch Community Care Plan: \$39.4M FY22

- Support seniors living at home and in their communities
- Open 25 more senior centers in underserved communities of color

Invest more in existing senior centers: \$10M FY22

## **RECOVERY BUDGET: NON-PROFIT SUPPORT**

STRENGTHEN NON-PROFITS: Provide financial stability for human services providers by increasing indirect rates: \$120M FY 21-22

NO NEW YORKER GOES HUNGRY: Expand emergency food distribution programs: \$32M FY22

- Includes delivery of fresh produce and shelf-stable goods to pantries and community-based organizations
- Builds on \$25M in direct aid to pantries with City Council

# **RECOVERY BUDGET: BRING BACK SMALL BIZ**

Small Biz Rental Assistance & Grants for Low/Moderate-Income Neighborhoods: \$100M FY22

Low-Interest Loans for Small Biz Hit by Pandemic: \$30M in FY21 to leverage \$70M private investment = \$100M total impact

Commercial Lease Legal assistance in underserved neighborhoods: \$5.2M FY22

# **RECOVERY BUDGET: BRING TOURISTS BACK**



**Launch Largest Tourism** 

**Campaign in History** 

with NYC&Co: \$25M

**FY22** 

## **RECOVERY BUDGET: CLEAN & GREEN**

CITY CLEANUP CORPS (CCC): Directly hire 10,000 New Yorkers to make the city cleaner and greener: \$234M FY22

Resume organics collection and expand recycling programs: \$33M FY22

Restore litter basket collection service: \$9M FY22

#### RECOVERY BUDGET: REIMAGINING OUR STREETS

Funding for operations & maintenance of 360 speed cameras in FY21 and 600 speed cameras in FY22, bringing total to 2,220 cameras citywide: \$46M FY22

Investing to streamline process for Open Restaurants: \$8.5M FY22

Community Support for Open Streets: \$4M FY22

Bike Boulevards + Brooklyn and Queensboro Bridges Bike Lanes: \$2M FY21-22

# **RECOVERY BUDGET: PUBLIC SAFETY PRINCIPLES**

**INVEST IN COMMUNITIES** 

**ADVANCE POLICE REFORM** 

**STOP GUN VIOLENCE** 

# RECOVERY BUDGET: PUBLIC SAFETY & CRIMINAL JUSTICE

CCRB expansion and enhancements: \$4.1M FY22

Launch CCRB biased-based investigation capacity

Community-Based Hate Crime Prevention: \$3M FY22

• Funding for community based organizations to lead neighborhood patrols, do bystander intervention training & provide victim services

# **RECOVERY BUDGET: SAFE SUMMER NYC**

Cure Violence Double Workforce + Two New Sites + Increase Anti-Violence Youth Employment: \$27M

Workforce to be tripled by next summer

Advance Peace: Connect mentors with at-risk youth: \$6M

Saturday Night Lights: Expand to 100 Locations: \$7M

Joint Force to End Gun Violence: \$1.3M in FY22

# **THE RECOVERY BUDGET:**

\$98.6 BILLION STIMULUS-DRIVEN
INVESTMENT IN A RECOVERY FOR ALL OF US

## **RECOVERY BUDGET: REVENUE**

Stimulus has increased revenue growth & will supercharge economic growth over time

Increase in revenue is now \$1.5B in FY21 and FY22 over the January forecast

**\$1.37B** in FY21

**\$164M** in FY22

# **RECOVERY BUDGET: SAVINGS**

Strong fiscal management

Total of almost \$3.9B in savings across FY21-FY22 since June (personnel, programs previously suspended due to COVID & debt service)

Includes \$603M in savings in this Executive Budget

#### RECOVERY BUDGET: HIRING MANAGEMENT

Actual headcount is currently 313,875

~13,000 lower than high of ~327,000 in September 2019

We project an actual headcount of 319,100 for FY22

 Growth primarily due to expansion of 3K for All, New Family Home visits and launching the City Cleanup Corps

Today: moving from 3:1 to 2:1 hiring policy to allow for recovery hires while maintaining strict hiring rules

# **RECOVERY BUDGET: RESERVES**

Budget reserves before this Administration: \$1.8B

FY22 Reserves at Preliminary Budget: \$2.8B

Today adding: \$1.8B

**General Reserve: \$200M FY22** 

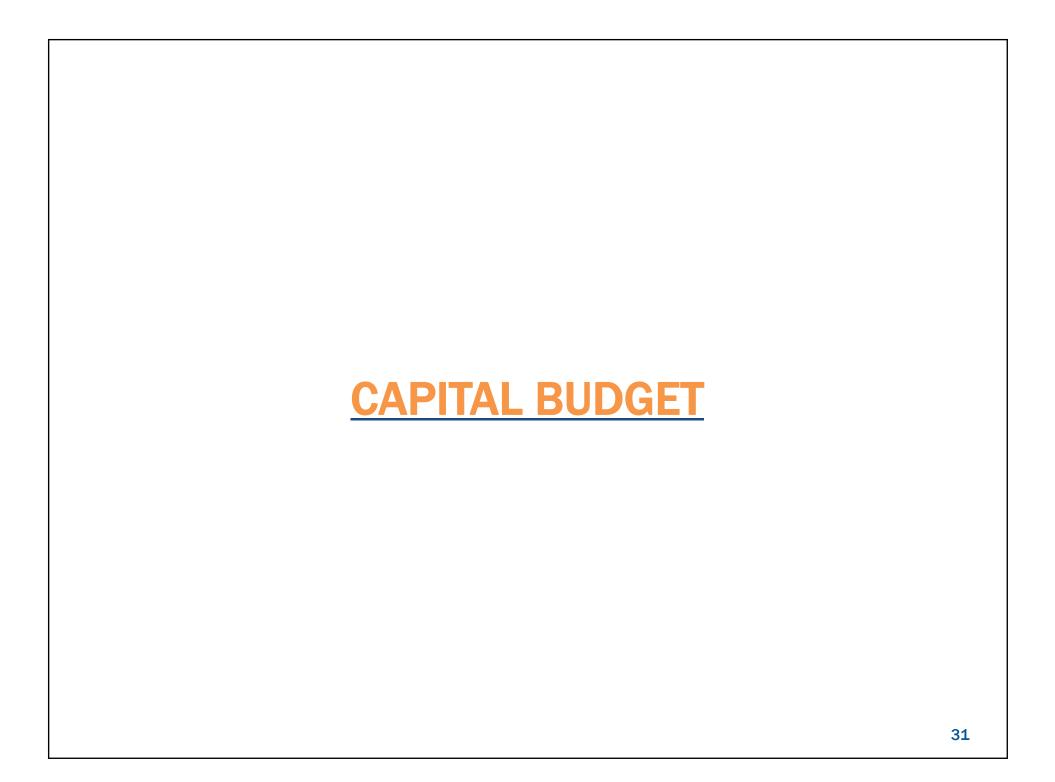
Retiree Health Benefits Trust: \$1.6B FY21

# New total: \$4.59B in FY22

**General Reserve: \$300M** 

Rainy Day Fund: \$493M

Retiree Health Benefits Trust: \$3.8B



# **TEN-YEAR CAPITAL STRATEGY**

#### Our Ten-Year Capital Strategy is \$133.7B

Support affordable housing by adding \$1.9B to fully fund Your HomeNYC

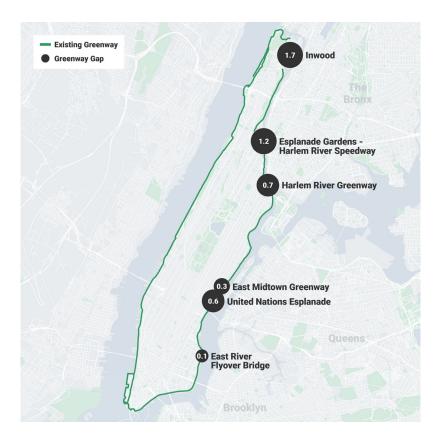
Keep our water safe and clean by investing \$1.4B in water and sewer system maintenance and upstate reservoir work

Repair roads by investing \$1.4B to resurface 1,150 miles of lanes - including 50 miles of bike lanes - annually over the next 10 years

Prevent damage from climate change and severe weather by adding funding for the Brooklyn Bridge to Montgomery (\$318M) and East Side (\$326M) Coastal Resiliency projects

Safer streets for pedestrians and cyclists by adding \$161M for Vision Zero projects

# CAPITAL STRATEGY: COMPLETE THE MANHATTAN GREENWAY BY 2029



Most-traveled bikeway in America; when completed, will provide over 1,000 acres of public open space, more than Central Park

#### \$723M in capital will fund completion of:

- ✓ Inwood: Harlem River waterfront from Sherman Creek to University Heights Bridge
- ✓ Harlem & Washington Heights: Harlem River waterfront from 145th St to Highbridge Park
- ✓ UN Esplanade: East River waterfront from 41st to 53rd Streets
- ✓ East River Pinch Point: 13th to 15th Streets

  Design and procurement underway this year with construction starting in 2023

# CAPITAL STRATEGY: PUBLIC HEALTH CAPITAL OF THE WORLD

Expand LifeSci NYC Initiative beyond Life Science Avenue (Manhattan's East Side) to include the Bronx, Brooklyn and Manhattan's West Side and increase lab space across NYC: \$300M

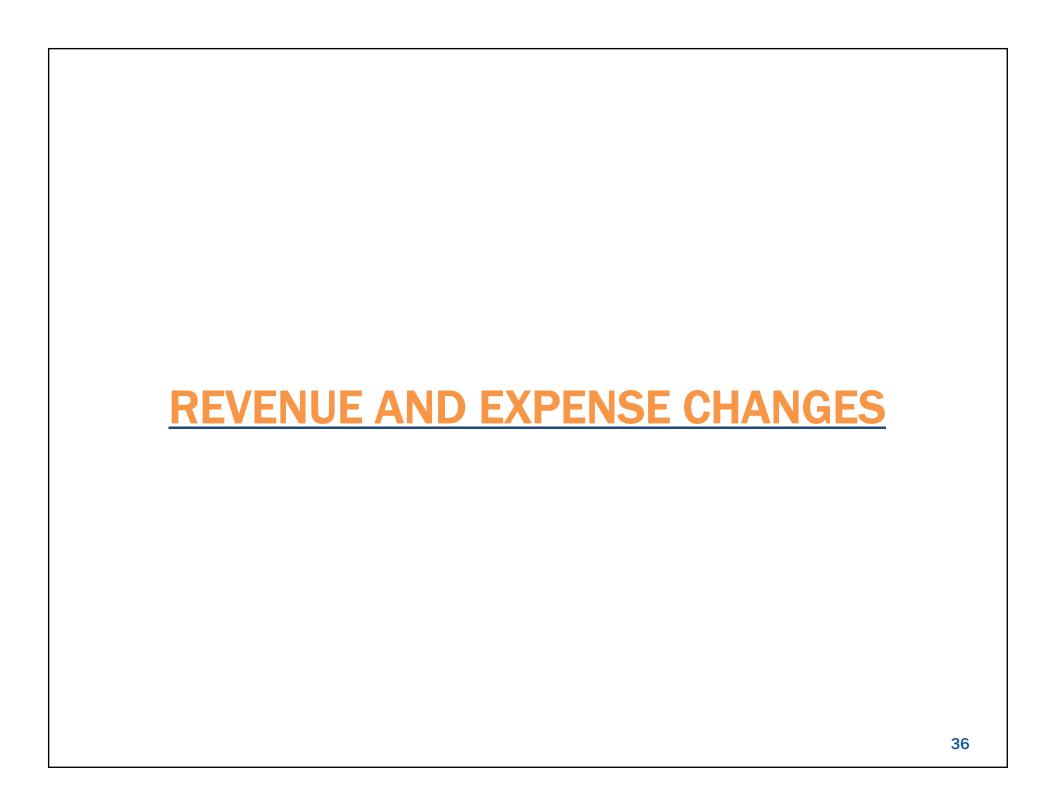
Better prepare for next health emergency with focus on health inequities with the Pandemic Response Institute: \$20M

# THE RECOVERY BUDGET

The FY22 Recovery Budget:

Supercharges the Recovery for All of Us and creates a fairer and safer city for all

Invests in New Yorkers and puts NYC on strong fiscal footing for the future



# **APRIL FINANCIAL PLAN: CITY FUNDS**

(\$ IN MILLIONS)

| <b>\$</b><br><b>\$1,373</b> | <b>\$</b><br>\$155  | (\$4,311)   | (\$4,193)   | (\$4,278)  |
|-----------------------------|---|---|---|--|
| - ,                         | \$15 <b>5</b>   |   |   |  |
| - ,                         | \$155   |   |   |  |
|                             | ΨΤΟΟ  | \$621   | \$808   | \$845  |
| (56)                        | 3   | 60  | 49  | 69   |
| 1                           | 9   | 12  | 12  | 12   |
| \$1,318                     | <b>\$167</b>  | \$693   | \$869   | \$926  |
|                             |   |   |   |  |
| (\$557)                     | \$301   | \$448   | \$492   | \$696  |
| 265                         |   |   |   |  |
| (172)                       | 201   | (73)  | (87)  | (90)   |
| (88)                        | (265)   | (88)  | (29)  | (22)   |
| 1,600                       |   |   |   |  |
|                             | 200   |   |   |  |
| \$1,048                     | \$437   | \$287   | \$376   | \$584  |
| \$270                       | (\$270)   | (\$3,905)   | (\$3,700)   | (\$3,936)  |
| (270)                       | 270   |   |   |  |
| \$                          | \$  | (\$3,905)   | (\$3,700)   | (\$3,936)  |
|                             | (\$557)<br>265<br>(172)<br>(88)<br>1,600<br><br>\$1,048<br>\$270<br>(270) | \$1,318 \$167  (\$557) \$301 265 (172) 201  (88) (265) 1,600 200  \$1,048 \$437  \$270 (\$270)  (270) 270 | \$1,318 \$167 \$693<br>(\$557) \$301 \$448<br>265<br>(172) 201 (73)<br>(88) (265) (88)<br>1,600<br>200<br>\$1,048 \$437 \$287<br>\$270 (\$270) (\$3,905)<br>(270) 270 | \$1,318 \$167 \$693 \$869  (\$557) \$301 \$448 \$492 265 (172) 201 (73) (87)  (88) (265) (88) (29) 1,600 200 \$1,048 \$437 \$287 \$376  \$270 (\$270) (\$3,905) (\$3,700)  (270) 270 |

#### FIVE YEAR FINANCIAL PLAN REVENUE AND EXPENDITURES: ALL FUNDS

(\$ IN MILLIONS)

| General Reserve                           | 50        | 300      | 1,000    | 1,000    | 1,00     |
|---|-----------|----------|----------|----------|----------|
| Capital Stabilization Reserve             |           |          | 250      | 250      | 25       |
| FY 2021 Budget Stabilization <sup>2</sup> | 3,628     | (3,628)  |          |          |          |
| FY 2020 Budget Stabilization <sup>1</sup> | (3,819)   |          |          |          |          |
| Debt Service 1,2                          | 6,351     | 7,088    | 8,391    | 8,788    | 9,35     |
| Subtotal: Other Than Personal Service     | \$46,450  | \$42,960 | \$40,699 | \$40,552 | \$40,48  |
| All Other                                 | 38,706    | 34,891   | 32,555   | 32,408   | 32,34    |
| Public Assistance                         | 1,604     | 1,651    | 1,650    | 1,650    | 1,65     |
| Medical Assistance                        | \$6,140   | \$6,418  | \$6,494  | \$6,494  | \$6,49   |
| Other Than Personal Service               |           |          |          |          |          |
| Subtotal: Personal Service                | \$50,092  | \$53,731 | \$53,054 | \$54,475 | \$55,65  |
| Fringe Benefits                           | 11,295    | 12,382   | 11,846   | 12,940   | 13,89    |
| Pensions                                  | 9,503     | 10,263   | 10,468   | 10,660   | 10,59    |
| Salaries and Wages                        | \$29,294  | \$31,086 | \$30,740 | \$30,875 | \$31,15  |
| Personal Service                          |           |          |          |          |          |
| EXPENDITURES                              |           |          |          |          |          |
| Total Revenues                            | \$100,661 | \$98,560 | \$97,631 | \$99,507 | \$100,95 |
| State Categorical Grants                  | 15,011    | 15,921   | 16,305   | 16,624   | 16,87    |
| Federal Categorical Grants                | 16,305    | 13,566   | 9,157    | 8,598    | 7,90     |
| Inter-Fund Revenues                       | 658       | 725      | 725      | 725      | 72       |
| Other Categorical Grants                  | 1,121     | 1,025    | 993      | 991      | . /99    |
| Subtotal: City Funds                      | \$67,566  | \$67,323 | \$70,451 | \$72,569 | \$74,45  |
| Disallowances Against Categorical Grants  | (15)      | (15)     | (15)     | (15)     | (1       |
| Less: Intra-City Revenue                  | (2,091)   | (1,891)  | (1,858)  | (1,858)  | (1,85    |
| Unrestricted Intergovernmental Aid        | 1         |          |          |          | -        |
| Miscellaneous Revenues                    | 7,239     | 6,873    | 6.887    | 6,878    | 6,89     |
| Subtotal: Taxes                           | \$62,432  | \$62,356 | \$65,437 | \$67,564 | \$69.43  |
| Tax Audit Revenue                         | 1,171     | 921      | 721      | 721      | 72       |
| Other Taxes                               | 30,307    | 32,065   | 34,674   | 36,372   | 37,83    |
| General Property Tax                      | \$30,954  | \$29,370 | \$30,042 | \$30,471 | \$30.88  |
| REVENUES Taxes                            | FY 2021   | FY 2022  | FY 2023  | FY 2024  | FY 202   |

<sup>&</sup>lt;sup>1</sup> Fiscal Year 2020 Budget Stabilization totals \$3.819 billion, including GO of \$1.269 billion and TFA-FTS of \$2.550 billion

<sup>2</sup> Fiscal Year 2021 Budget Stabilization totals \$3.628 billion, including GO of \$946 million and TFA-FTS of \$2.682 billion.