EXHIBIT P



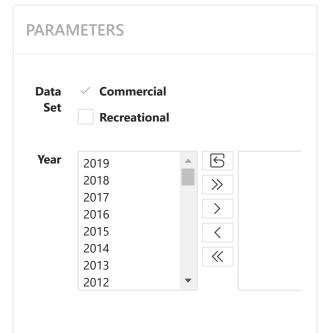
A guest Login Back to Commercial Fisheries

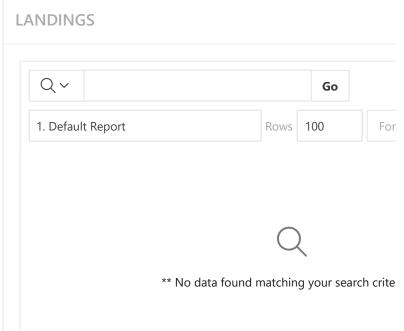
- ∴ LANDINGS✓ CHARTS⊕ FOREIGN TRADE□ TOP US PORTS
 - PROCESSED PRODUCTS
- ी USCG VESSELS
- 1921 PARTNERS
- 品 METADATA AND CAVEATS
- ? FREQUENTLY ASKED QUESTI... ∨
- QUICK START GUIDE

We've moved! Please note our new address and update your bookmarks. https://www.fisheries.noaa.gov/foss

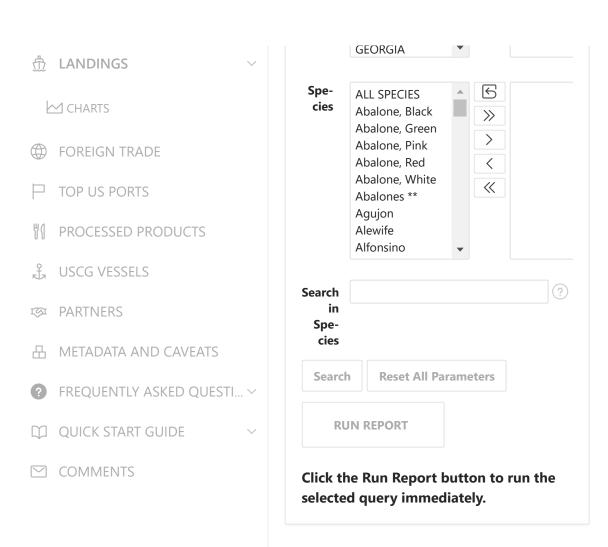
LANDINGS

Landings data also available through API. Please click HERE









Q guest Login Back to Commercial Fisheries



Q quest Login Back to Commercial Fisheries

- - ✓ CHARTS
- FOREIGN TRADE
- TOP US PORTS
- ₩¶ PROCESSED PRODUCTS
- f USCG VESSELS
- 1921 PARTNERS
- 品 METADATA AND CAVEATS
- ? FREQUENTLY ASKED QUESTI... ~
- QUICK START GUIDE
- COMMENTS

- The data are non-confidential and may not reflect true totals at the species level, as confidential data within a s aggregated under "WITHHELD FOR CONFIDENTIALITY." State totals include the aggregated confidential data a states in the Gulf of Mexico.
- Some species are reported by data providers in meat weight vs. live weight. Please see the partner provided me

Science. Service. Stewardship.

Accessibility | EEO | FOIA | Information Q Disclaimer | Privacy Policy | USA.gov

release 3.4.1.0